NON-NATIVE AND INVASIVE ANIMALS OF ALASKA: A COMPREHENSIVE LIST AND SELECT SPECIES STATUS REPORTS

FINAL REPORT

Jodi McClory Tracey Gotthardt







THE KUPPER



NON-NATIVE AND INVASIVE ANIMALS OF ALASKA: A COMPREHENSIVE LIST AND SELECT SPECIES STATUS REPORTS

FINAL REPORT

Jodi McClory and Tracey Gotthardt

Alaska Natural Heritage Program Environment and Natural Resources Institute University of Alaska Anchorage 707 A Street, Anchorage AK 99501

January 2008

TABLE OF CONTENTS

EXECUTIVE SUMMARY 4

INTRODUCTION 5

METHODOLOGY 5

RESULTS 6

DISCUSSION AND FUTURE DIRECTION 6

ACKNOWLEDGEMENTS 7

LITERATURE CITED 8

APPENDICES

I: LIST OF NON-NATIVE ANIMAL SPECIES DOCUMENTED IN ALASKA 9

II: LIST OF NON-NATIVE ANIMAL SPECIES WITH THE POTENTIAL FOR INVASION IN ALASKA 17

III: STATUS REPORTS FOR SELECT NON-NATIVE ANIMAL SPECIES OF ALASKA21

PACIFIC CHORUS FROG	
Red-legged Frog	
ATLANTIC SALMON	
NORTHERN PIKE	
AMBER-MARKED BIRCH LEAFMINER	33
BIRCH LEAFMINER	35
CHINESE MITTEN CRAB	
FOREST TENT CATERPILLAR	39
GYPSY MOTH	41
LARCH SAWFLY	43
NEW ZEALAND MUDSNAIL	45
SIGNAL CRAYFISH	
WESTERN TENT CATERPILLAR	51
BROWN RAT	
ELK	57
ROOF RAT	60
WHIRLING DISEASE PARASITE	63

EXECUTIVE SUMMARY

In recent years, a number of non-native animal species have been observed in Alaska, some of which have proven to be invasive. Since animal introductions to the state are still limited in distribution, and because protecting land not vet infested by non-natives is an efficient technique for the management of invasive species, we have the opportunity to preserve Alaska's immense natural resources with careful management of invasive animal threats. However, before management efforts towards invasive species can be successful, information must be gathered to identify which non-native animal species are present in the state, where they occur, and which species pose the greatest risk to native ecosystems. In an effort to provide managers with the most up-to-date information regarding invasive animal species in Alaska, we compiled a comprehensive list of nonnative animals that have been documented in the state, and also developed a list of potential future invaders based on their occurrence in neighboring states and/or provinces. We collected published and unpublished information on a number of nonnative animal species that are known to pose a high risk to native ecosystems, and summarized information on their biology, modes of dispersal, documented impacts, control options, and current and historic distribution.

A total of 116 non-native animal species (including fishes, amphibians, reptiles, birds, mammals, invertebrates, parasites and pathogens) were documented as present (either historically or currently) in the state, of which 20 were designated as highly invasive species. Status reports describing biology and invasive potential were developed for 14 of the highly invasive species and are included as an appendix to this report, along with maps of their known current distribution in the state. An additional 41 species were identified as potential invaders based on their rapid spread in western North America and on their ability to disperse over large distances. Ten of the 41 potential invaders were identified as being highly invasive, and status reports were developed for 3 of those species.

The development of the first comprehensive list of non-native animals in Alaska summarizes necessary and preliminary information about the current status of these animals in the state. Information contained within the individual species status reports and associated distribution maps may be used to interpret a species' ability to spread into particular regions, and could be used in future mapping efforts to calculate rates of dispersal as well as enable prediction of future range expansions. As global climate change continues to warm the landscape, Alaska may become more susceptible to harmful invaders and the information compiled within this report could be useful in predicting and preventing animal invasions.

INTRODUCTION

Invasive species are defined in federal law as species that are both non-native (alien) to a particular ecosystem and whose introduction causes or is likely to cause economic or environmental harm, or harm to human health (Executive Order 13112 1999). In recent years, a number of non-native animal species have been observed in Alaska, some of which have proven to be invasive. Invasive species threaten native ecosystem integrity and Alaska's valuable resources in fisheries, tourism, forestry, and agriculture by the alteration and loss of natural species biodiversity and ecosystem functions. Alaska's low population and relative geographic isolation have kept introductions of new invasive species comparatively low, but increased commercial traffic, development, and changes wrought by climate change all potentially increase the risk of new introductions to the state. Since many animal introductions to the state are still limited in distribution, and because protecting land not yet infested by non-natives is an efficient technique for the management of invasive species, we have the opportunity to preserve Alaska's valuable natural resources with careful management of invasive animal threats.

Before successful management efforts towards invasive species can be implemented, information must be gathered to identify which non-native animal species are present in the state, where they occur, and which species pose the greatest risk to native ecosystems. In an effort to provide managers with the most up-to-date information regarding invasive animal species in Alaska, we compiled a comprehensive list of non-native animals that have been documented in the state, and also developed a list of potential future invaders based on their occurrence in neighboring states and/or provinces. We collected published and unpublished information on a number of non-native animal species that pose a high risk to native ecosystems, and summarized information on their biology, modes of dispersal, documented impacts, control options, and current and historic distribution.

Specific project objectives were to:

- Conduct a comprehensive literature review and consult with area biologists to compile a draft list of non-native animal species previously documented in Alaska. Compile a list of potential invaders to include species that have been documented in neighboring states and provinces.
- (2) Through literature review and expert consultation, identify which species are accidentals and unlikely invaders in Alaska and remove these species from the list, or identify them as such.
- (3) Research and synthesize information on the biology, modes of dispersal, documented impacts, and control options of listed species to identify those capable of causing the greatest impacts.

METHODOLOGY

Objective 1: To develop a comprehensive list of non-native animal species in the state, we reviewed published and unpublished information available in peer-reviewed and gray literature, museum specimen collection databases, wildlife and invasive species program websites, news reports, and personal communications with Alaska biologists and invasive

species experts for fishes, amphibians, reptiles, birds, mammals, invertebrates, parasites and pathogens. Data were compiled into two lists: 1) a preliminary list of non-native animals documented in the state (either currently or historically) and 2) a list of invasive species that have been detected in adjacent states and provinces which have the potential to spread and establish in Alaska. For animals present in Alaska, we included information about the species' status (e.g., cryptogenic, reported but not yet confirmed in the state, documented but eradicated, native but translocated). Draft lists were reviewed by local biologists and invasive species experts, and updated throughout the process of literature review and information synthesis.

Objective 2: We refined the list of non-native animal species present in Alaska by identifying those species already recognized as invasive in existing literature, reports or by experts in the state. Based on evidence in the literature, we identified a number of non-native species known to pose a high risk to native biodiversity. These "high risk" species were selected for in-depth research into their biology, ecology and possible impacts to native systems. It would require a systematic ranking scheme in order to objectively identify the highest risk species. Unfortunately, a ranking exercise was beyond the scope of this project. Instead, we selected "high-risk" species based on their widespread recognition as invasive species in the literature.

Objective 3: For select "high-risk" animal species, we summarized available information relating to the taxonomy, reproduction, feeding, habitat needs, dispersal potential, current/historic distribution, documented impacts, and control options. Maps of species' Alaskan range and/or distribution were developed using ArcGIS software.

RESULTS

The final list of non-native animal species in Alaska included 116 species documented (either historically or currently) in the state (including amphibians [3], birds [16], fishes [14], invertebrates [42], mammals [35], parasites [1], pathogens [4], and reptiles [1]; see Appendix I). An additional 41 species were identified as potential invaders based on their proximity in adjacent states and provinces and on their ability to disperse over large distances (amphibians [1], birds [1], invertebrates [37], and pathogens [2]; see Appendix II). Of those found in the state, 21 were highlighted as "high-risk" for invasiveness. Of those not yet found in the state, 10 were highlighted as "high-risk" for invasiveness. Status reports were developed for 17 species (2 amphibians, 10 invertebrates, 2 fishes and 3 mammals) and are included as Appendix III in this report.

DISCUSSION AND FUTURE DIRECTION

The majority of species listed as non-native in Alaska are not considered invasive by the formal definition. An exploration of the factors contributing to a species' invasiveness, and a systematic effort to rank species according to objective criteria would be constructive and has yet to be conducted for animals in the state. The need to evaluate and rank non-native species is a prerequisite before expensive management is attempted, so that the most threatening species are addressed first. A ranking system can help set

priorities for research and control efforts for invading bird, mammal, fish, invertebrate, and pathogenic species. Since many of the species on the Alaska non-native animal list have been documented during the last 20 years (this may be due to increased number of invasions or increased reporting and research on invasive species), there is a consensus in the invasive species community that a prioritization scheme is an important first step. Biological and ecological data summarized during this project will provide a valuable reference for future ranking efforts. These data also provide basic geographic information that could form the groundwork for development of a GIS database of nonnative animal species distribution.

The development of the first comprehensive list of non-native animals in Alaska, presented here, summarizes necessary and preliminary information about the current status of these animals in the state. By making this information available to researchers and the general public, we hope it will be used to identify data gaps in our understanding and help direct targeted research. We also hope that it will serve to increase public awareness of the negative impacts of invasive species, which in turn, could help prevent their future spread. Questions that need to be addressed in the future include: Which species or groups of animals have the most invasive potential, and which have already caused the most damage to native ecosystems in the state? How can we target entire groups or dispersal pathways for prevention of non-native animal introductions? Where would financial resources prove most effective in the fight against invasions, and are there invasive populations that are already beyond our control? Information contained within the individual species status reports and associated distribution maps may be used to interpret an invasive species' ability to spread into particular regions, and could be used in future mapping efforts to calculate rates of dispersal as well as enable prediction of future range expansions (Riccardi et al. 2000). As global climate change continues to warm the landscape, Alaska may become more susceptible to harmful invaders (Union of Concerned Scientists 2005) and the information contained within this report could be useful in predicting and preventing animal invasions.

ACKNOWLEDGEMENTS

This project was generously funded by the Alaska Department of Fish and Game's Invasive Species Program. We would especially like to thank Tammy Davis, the Invasive Species Program Coordinator, for her guidance and enthusiasm throughout the duration of the project.

Many thanks to those who reviewed and contributed to the lists of non-native animal species of Alaska: Blythe Brown, Kodiak Soil and Water Conservation District; Paul Hennon, USDA Forest Service; Jeff Heys, National Park Service; James Kruse, USDA Forest Service; Denny Lassuy, US Fish and Wildlife Service; Whitney Rapp, National Park Service; Barbara Schrader, USDA Forest Service; and Rick Sinnott, Alaska Dept. of Fish and Game.

LITERATURE CITED

- Executive Order 13112. 1999. Federal Register Vol. 64, No. 25. Monday, February 8, 1999.
- Riccardi, A., W.W.M. Steiner, R.N. Mack, and D. Simberloff. 2000. Toward a global information system for invasive species. BioScience 50: 239-244.

Union of Concerned Scientists. 2005. Invasive species: Alaska. Available online at: <u>http://www.ucsusa.org/invasive_species/state-invasion-portfolios.html</u>.

APPENDIX I

List of non-native animal species documented in Alaska

Appendix 1, page 1. List of non-native animal species documented in Alaska. List includes amphibians, birds, invertebrates, mammals, pathogens and reptiles. List also include information on species status (when available), whether or not a status report was developed for that species, references, and an invasiveness rank as reported in the literature.

Taxon	Scientific Name	Common Name	Status	Status Report	Reference	Invasiveness Rank
Amphibians	Pseudacris regilla	Pacific chorus frog		X	Schrader and Hennon 2005, USGS 2007, MacDonald 2003, Hodge 2004	Low*
Amphibians	Rana aurora	Red-legged frog		Х	Schrader and Hennon 2005	High*
Amphibians	Taricha granulosa	Roughskin newt	native but moved		USGS 2007	
Birds	Strix varia	Barred Owl			Rapp pers. comm.	
Birds	Colinus virginianus	Bobwhite Quail, Northern Bobwhite			Sinnott pers. comm.	
Birds	Molothrus ater	Brown-headed Cowbird			Armstrong 1995, USFWS 2007b	
Birds	Alectoris chukar	Chukar			Burris and McKnight 1973	
Birds	Dendragapus obscurus	Dusky Grouse, Blue Grouse	native but moved		Burris and McKnight 1973	
Birds	Streptopelia decaocto	Eurasian Collared Dove			Rapp pers. comm.	
Birds	Carpodacus mexicanus	House Finch			Armstrong 1995, USFWS 2007b	
Birds	Passer domesticus	House Sparrow			Armstrong 1995, USFWS 2007b	
Birds	Lophura leucomelanos, others	Other pheasants (Mongolian, Nepal, Brown-eared, Kalij, Reeves, Cheer)			Burris and McKnight 1973	
Birds	Phasianus colchicus	Ring-necked Pheasant			Burris and McKnight 1973	
Birds	Columba livia	Rock dove, rock pigeon			Schrader and Hennon 2005, GISD 2007, UCS 2005	Low*
Birds	Bonasa umbellus	Ruffed Grouse	native but moved		Sinnott pers. comm.	
Birds	Falcipennis canadensis	Spruce Grouse	native but moved		Burris and McKnight 1973	
Birds	Sturnus vulgaris	Starling			Schrader and Hennon 2005	Low*, High^

Taxon	Scientific Name	Common Name	Status	Status Report	Reference	Invasiveness Rank
Birds	Branta canadensis fulva	Vancouver Canada goose	native but moved		Sinnott pers. comm.	
Birds	Meleagris gallopavo	Wild Turkey			Sinnott pers. comm.	
Fishes	Dallia pectoralis	Alaska blackfish	native but moved		USGS 2007, UCS 2005	
Fishes	Alosa sapidissima	American shad			USGS 2007	
Fishes	Thymallus arcticus	Arctic grayling	native but moved		USGS 2007, UCS 2005	
Fishes	Salmo salar	Atlantic salmon		X	Fay 2002, UCS 2005, USGS 2007	High*
Fishes	Salvelinus fontinalis	Brook trout			Fay 2002, USGS 2007, UCS 2005	Low*
Fishes	Oncorhynchus kisutch	Coho salmon			USGS 2007	
Fishes	Carassius auratus	Goldfish			Fay 2002	Low*
Fishes	Esox lucius	Northern pike		X	Fay 2002, UCS 2005, USGS 2007	High*
Fishes		Ornamental aquarium fish			Fay 2002	
Fishes	Astronotus ocellatus	Oscars			Fay 2002	
Fishes	Oncorhynchus mykiss	Rainbow trout			Schrader and Hennon 2005, USGS 2007	Low*, High^
Fishes	Gasterosteus aculeatus	Threespine stickleback			USGS 2007	
Fishes	Gambusia affinis	Western mosquitofish	persistence questionable		USGS 2007	High^
Fishes	Perca flavescens	Yellow perch	eradicated		Fay 2002, USGS 2007, UCS 2005	High*
Invertebrates	Eriocampa ovata	Alder woolly sawfly			Schrader and Hennon 2005, USFS 2007	Low*
Invertebrates	Profenusa thomsoni	Amber-marked birch leafminer		X	Schrader and Hennon 2005, UCS 2005	High*
Invertebrates	Distaplia alaskensis	Ascidiacean	cryptogenic species		Hines and Ruiz 2001	

Appendix I,	page 2.	List of non-nati	ve animal	species	documented in	Alaska.

Taxon	Scientific Name	Common Name	Status	Status Report	Reference	Invasiveness Rank
Invertebrates	Fenusa pusilla	Birch leafminer		X	Schrader and Hennon 2005	Moderate*
Invertebrates	Epinotia solandriana	Birch leafroller			Schrader and Hennon 2005	Moderate*
Invertebrates	Heterarthrus nemoratus	Birch-edge leafminer			Schrader and Hennon 2005	Low*
Invertebrates	Cliona thosina	Boring sponge in oyster shell	reported but not yet confirmed		Hines and Ruiz 2001	
Invertebrates	Schizoporella unicornis	Bryozoan			Hines and Ruiz 2001	
Invertebrates	Heteromastus filiformis	Capitellid worm			USGS 2007	
Invertebrates	Crassostrea gigas	Cultured oyster			Hines and Ruiz 2001 GISD 2007	
Invertebrates	Nematus ribesii	Currantworm			Schrader and Hennon 2005, UCS 2005	Low*
Invertebrates	Adelges piceae	Eastern spruce gall aphid			Schrader and Hennon 2005	Low*
Invertebrates	Arion ater	European black slug			Schrader and Hennon 2005, UCS 2005	Low*
Invertebrates	Lymantria dispar	European gypsy moth, Asian gypsy moth		X	Schrader and Hennon 2005, UCS 2005, USFS 2007	High*, High^
Invertebrates	Rhyacionia buoliana	European pine shoot moth			Schrader and Hennon 2005, Kruse pers. comm.	Low*
Invertebrates	Noctua pronuba	European Yellow Underwing Moth			USFS 2007	
Invertebrates	Arion sp.	Garden slug			Schrader and Hennon 2005	Low*
Invertebrates	Tubularia crocea	Hydroid	reported but not yet confirmed		USGS 2007	
Invertebrates	Bougainvilla sp. 2	Hydroid	cryptogenic species		Hines and Ruiz 2001	
Invertebrates	Bougainvilla sp.1	Hydroid	cryptogenic species		Hines and Ruiz 2001	
Invertebrates	Cuspidella grandis	Hydroid	cryptogenic species		Hines and Ruiz 2001	
Invertebrates	Garvia franciscana	Hydroid			Hines and Ruiz 2001	
Invertebrates	Opercularella lacerata	Hydroid			Hines and Ruiz 2001	

Appendix I, page 3. List of non-native animal species documented in Alaska.

Taxon	Scientific Name	Common Name	Status	Status Report	Reference	Invasiveness Rank
Invertebrates	Proboscidactila flavicirrata	Hydroid			Hines and Ruiz 2001	
Invertebrates	Venerupis philippinarum	Japanese littleneck clam, Manila clam	reported but not yet confirmed		Hines and Ruiz 2001	
Invertebrates	Pristiphora erichsonii	Larch sawfly		X	Schrader and Hennon 2005, UCS 2005	High*
Invertebrates	Limax maximus	Leopard slug			Schrader and Hennon 2005	Low*
Invertebrates		Oysters			Fay 2002	
Invertebrates	Polydora websteri	Polychaete blister worm	reported but not yet confirmed		Hines and Ruiz 2001	
Invertebrates	Procambarus clarkii	Red swamp crayfish			USGS 2007	
Invertebrates	Manayunkia speciosa	Sabellid worm			USGS 2007	
Invertebrates	Asterias amurensis	Sea star	cryptogenic species		Hines and Ruiz 2001	
Invertebrates	Pacifastacus leniusculus	Signal crayfish		X	Fay 2002, GISD 2007, USGS 2007	High*
Invertebrates	Schizoporella unicornis	Single horn bryozoan			USGS 2007	
Invertebrates	Pissodes strobi	Sitka spruce weevil, white pine weevil			USFS 2007, Schrader and Hennon 2005, UCS 2005	Moderate*
Invertebrates	Mya arenaria	Soft-shelled clam			Hines and Ruiz 2001, USGS 2007, Powers et al. 2006	
Invertebrates	Elatobium abietinum	Spruce aphid			Schrader and Hennon 2005	Moderate*
Invertebrates	Otiorhynchus ovatus	Strawberry root weevil			Schrader and Hennon 2005, UCS 2005	Low*
Invertebrates	Archips cerasivorana	Uglynest caterpillar			USFS 2007, Schrader and Hennon 2005, UCS 2005	Low*
Invertebrates		Various ballast water species			Fay 2002	
Invertebrates	Malacosoma californicum	Western tent caterpillar		X	Schrader and Hennon 2005, UCS 2005, Kruse pers. comm.	High*
Invertebrates	Pikonema alaskensis	Yellow-headed Spruce Sawfly			USFS 2007	

Appendix I, page 4. List of non-native animal species documented in Alaska.

Taxon	Scientific Name	Common Name	Status	Status Report	Reference	Invasiveness Rank
Mammals	Martes americana	American marten	native but moved		Schrader and Hennon 2005	
Mammals	Alopex lagopus	Arctic fox			USFWS 2007, Ebbert and Byrd (2002).	
Mammals	Spermophilus paryii ablusus	Arctic ground squirrel			USFWS 2007, Ebbert and Byrd (2002).	
Mammals	Spermophilus paryii nebulicola	Arctic ground squirrel			USFWS 2007, Ebbert and Byrd (2002).	
Mammals	Rangifer tarandus groenlandicus	Barren-ground caribou	native but moved		Burris and McKnight 1973	
Mammals	Castor canadensis	Beaver			Brown pers. comm.	
Mammals	Bos bison	Bison			Burris and McKnight 1973	
Mammals	Rattus rattus	Black rat, Roof rat		X	USFWS 2007	High^
Mammals	Canis latrans	Coyote			NatureServe 2007, Sinnott pers. comm.	
Mammals	Ovis dalli	Dall's sheep	native but moved		Burris and McKnight 1973	
Mammals	Peromyscus maniculatus	Deer mouse			USFWS 2007, Ebbert and Byrd 2007	
Mammals	Felis catus	Domestic cat			Sinnott pers. comm.	High^
Mammals	Canis familiaris	Domestic dog			Rapp pers. comm.	High^
Mammals	Mustela putorius furo	Domestic ferret			Sinnott pers. comm.	
Mammals	Cervus canadensis	Elk		X	Schrader and Hennon 2005	Moderate*, High^
Mammals	Oryctolagus cuniculus	European rabbit			Burris and McKnight 1973, Schrader and Hennon 2005, USFWS 2007	High^
Mammals	Canis lupus	Gray wolf	native but moved		Burris and McKnight 1973	
Mammals	Mus musculus	House mouse			Schrader and Hennon 2005, UCS 2005, USFWS 2007	Low*, High^
Mammals	Marmota caligata	Marmot	native but moved		Sinnott pers. comm.	

Appendix I, page 5. List of non-native animal species documented in Alaska.

Taxon	Scientific Name	Common Name	Status	Status Report	Reference	Invasiveness Rank
Mammals	Neovison vison	Mink (from domestic stock)	native but moved		Burris and McKnight 1973	
Mammals	Alces americanus	Moose	native but moved		Burris and McKnight 1973	
Mammals	Oreamnos americanus	Mountain goat			Brown pers. comm.	
Mammals	Puma concolor	Mountain lion	reported but not yet confirmed		Sinnott pers. comm.	
Mammals	Ovibos moschatus	Muskox			Burris and McKnight 1973	
Mammals	Ondatra zibethicus	Muskrat			Brown pers. comm.	
Mammals	Rattus norvegicus	Norway rat, Brown rat		X	Schrader and Hennon 2005, UCS 2005, USFWS 2007	High*
Mammals	Procyon lotor	Raccoon			Schrader and Hennon 2005	
Mammals	Vulpes vulpes	Red Fox			USFWS 2007	High^
Mammals	Tamiasciurus hudsonicus	Red squirrel	native but moved		Schrader and Hennon 2005	
Mammals	Rangifer tarandus asiaticus	Reindeer			USFWS 2007	
Mammals	Bos taurus	Scottish cattle				
Mammals	Enhydra lutris	Sea otter	native but moved		Burris and McKnight 1973	
Mammals	Odocoileus hemionus	Sitka black-tailed deer	native but moved		Schrader and Hennon 2005	
Mammals	Lepus americanus	Snowshoe hare	native but moved		Burris and McKnight 1973, Davis 1979, Schrader and Hennon 2005	
Mammals	Sus scrofa	Wild boar, feral swine, feral hogs				High^
Parasites	Trichodectes canis	Biting dog louse			Golden et al. 1999, Griese 1999, ADFG 2005, UCS 2005	
Pathogens	Erwinia amylovora	Bacterial fire blight			Schrader and Hennon 2005	
Pathogens	Apiosporina morbosa	Black knot			Schrader and Hennon 2005	

Appendix I, page 6. List of non-native animal species documented in Alaska.

Taxon	Scientific Name	Common Name	Status	Status Report	Reference	Invasiveness Rank
Pathogens	Myxobolus cerebralis	Whirling disease parasite		Х	WDI 2007, Arsan et al. 2007	
Pathogens	Cronartium ribicola	White pine blister rust			Schrader and Hennon 2005	
Reptiles	Macrochelys temminckii	Alligator snapping turtle			Associated Press 2002	

Appendix I, page 7.	List of non-native	e animal species	documented in Alaska.

* = Schrader and Hennon 2005 ^ = *GISD* 2007

APPENDIX II

List of non-native animal species with the potential for invasion in Alaska

Appendix II, page 1. List of non-native animal species that have been not documented in Alaska, but have the potential to enter the state. List includes amphibians, birds, invertebrates and pathogens. List also include information on species status (when available), whether or not a status report was developed for that species, references, and an invasiveness rank as reported in the literature.

			Status		Invasiveness
Taxon	Scientific Name	Common Name	Report	Reference	Rank
Amphibians	Rana catesbeiana	American bullfrog		Secord et al 2005	High ^
Birds	Carpodacus mexicanus	House Finch			
Invertebrates	Anoplophora glabripennis	Asian longhorned beetle		Schrader and Hennon 2005, UCS 2005	Moderate*
Invertebrates	Urosalpinx cinerea	Atlantic oyster drill		Secord et al 2005	
Invertebrates	Crepidula fornicata	Atlantic slipper snail		Secord et al 2005	
Invertebrates	Cliona sp.	Boring sponge		USGS 2007	
Invertebrates	Tetropium fuscum	Brown spruce longhorn beetle		Schrader and Hennon 2005	High*
Invertebrates	Bugula neritina	Bryozoan		GISD 2007	
Invertebrates	Eriocheir sinensis	Chinese mitten crab	Х	Fay 2002	High*, High^
Invertebrates	Botryllus schlosseri	Colonial sea squirt		Secord et al 2005	
Invertebrates	Didemnum lahillei	Colonial sea squirt		Secord et al 2005	
Invertebrates	Ilyanassa obsoleta	Eastern mudsnail		Secord et al 2005	
Invertebrates	Teredo navalis	European (naval) shipworm		Secord et al 2005	
Invertebrates	Hemichroa crocera	European alder sawfly		Schrader and Hennon 2005	Low*
Invertebrates	Ips typographus	European spruce beetle		Schrader and Hennon 2005	High*
Invertebrates	Malacosoma disstria	Forest tent caterpillar	Х	Schrader and Hennon 2005	High*
Invertebrates	Carcinus maenas	Green crab, European green crab		Fay 2002, UCS 2005, Aquatic Nuisance Species Project 2007	High^
Invertebrates	Adelges tsugae	Hemlock woolly adelgid		Schrader and Hennon 2005	Moderate*
Invertebrates	Diadumene lineata	Japanese anemone		Secord et al 2005	
Invertebrates	Musculista senhousia	Japanese mussel		Secord et al 2005	
Invertebrates	Ocinebrellus inornatus	Japanese oyster drill		Secord et al 2005	
Invertebrates	Coleophora laricella	Larch casebearer		Schrader and Hennon 2005	Moderate*
Invertebrates	Ips cembrae	Larch engraver		Schrader and Hennon 2005	Moderate*
Invertebrates	Venerupis philippinarum	Manila clam		Secord et al 2005	
Invertebrates	Mytilus galloprovincialis	Mediterranean mussel		Secord et al 2005	

			Statura		Reported
Taxon	Scientific Name	Common Name	Status Report	Reference	Invasiveness Rank
Invertebrates	Batrillaria attramentaria	Mudsnail	Report	Secord et al 2005	Kums
Invertebrates	Potamopyrgus antipodarum	New Zealand Mudsnail	X	Fay 2002, UCS 2005	High*
Invertebrates	Lymantria monacha	Nun moth		Schrader and Hennon 2005	High*
Invertebrates	Alitta succinea	Pile worm		GISD 2007	
Invertebrates	Dendrolimus pini	Pine moth		Schrader and Hennon 2005	High*
Invertebrates	Nuttallia obscurata	Purple varnish clam		Secord et al 2005	
Invertebrates	Clathria prolifera	Red beard sponge		Secord et al 2005	
Invertebrates	Lymantria mathura	Rosy gypsy moth		USFS 2007	
Invertebrates	Botrylloides violaceus	Sheath tunicate		USGS 2007	
Invertebrates	Ciona savignyi	Solitary sea squirt		Secord et al 2005	
Invertebrates	Styela clava	Solitary sea squirt		Secord et al 2005	
Invertebrates	Bythotrephes cederstroemi	Spiny water flea		Fay 2002, GLIN 2007	
Invertebrates	Adelges abietis	Woolly spruce aphid		Schrader and Hennon 2005	Moderate*
Invertebrates	Dreissena polymorpha	Zebra mussel		Fay 2002, UCS 2005	High^
Pathogens	Chrysomyxa abietis	Foliar spruce rust		Schrader and Hennon 2005	
Pathogens	Bursaphelenchus xylophilus	Pine wilt nematode		Schrader and Hennon 2005	Low*

Appendix II, page 2. List of non-native species that have been not been positively identified in Alaska, but have been documented in adjacent states and provinces, and have the potential to invade.

* = Schrader and Hennon 2005 ^ = *GISD* 2007

Reference List for Appendices I and II:

- Alaska Department of Fish and Game (ADFG). 2005. Lice discovered on Tanana Wolves. website http://www.wildlife.alaska.gov/pubs/news/2005/03-14-2005.pdf Accessed on 6/6/2007
- Aquatic Nuisance Species Project. 2007. Aquatic nuisance species fact sheets. Available online at: http://www.aquaticnuisance.org

Armstrong, R.H. 1995. Guide to the birds of Alaska. Fourth edition. Alaska Northwest Books, Anchorage, AK.

- Arsan, L., S. Adkinson, S. Hallett, T. Meyers and J. Bartholomew. 2007. Expanded geographical distribution of Myxobolus cerebralis: first polymerase chain reaction (PCR) detections from Alaska. Journal of Fish Diseases 30(8): 483-491.
- Associated Press. 2002. Lower-48 turtle shows up in Homer. Juneau Empire, September 9, 2002.

Davis, T.N. 1979. Alaska's European rabbits. Alaska Science Forum. Website: http://www.gi.alaska.edu/ScienceForum/ASF2/281.html.

- **Ebbert S.E. and G.V. Byrd. 2002.** Eradications of invasive species to restore natural biological diversity on Alaska Maritime National Wildlife Refuge. Pages 102-109 in: Veitch, C.R. and Clout M.N. (eds). Turning the tide: the eradication of invasive species. IUCN SSC. Invasive Species Specialist Group. IUCN, Gland Switzerland and Cambridge, UK.
- Fay, V. 2002. Alaska Aquatic Nuisance Species Management Plan. ADF&G Accessed at: http://www.adfg.state.ak.us/special/invasive/ak_ansmp.pdf

Global Invasive Species Database (GISD). 2007. Available online at http://www.issg.org/database/species/ecology.asp?si=725&fr=1&sts Accessed on 5-30-2007

Golden, H., T. H. Spraker, H. Griese, R. Zarnke, M. A. Masteller, D. E. Spalinger and B. M. Bartley. 2007. Breifing paper on infestation of lice among wild canids in Alaska. Available at:

http://www.wildlife.alaska.gov/index.cfm?adfg=wolf.lice. Accessed on 6/6/2007

Great Lakes Information Network (GLIN). 2007. Spiny Water Flea in the Great Lakes Region Available at: http://www.great-lakes.net/envt/flora-fauna/invasive/spinyflea.html. Accessed on June 6 2007.

Griese, H., T. Spraker and M. Marsteller. 1999. Lice on the loose... http://www.outdoorsdirectory.com/magazine/lice_on_Alaska_wolves.htm

Hines, A. and G. Ruiz. 2001. Marine Invasive Species and Biodiversity of South Central Alaska. Smithsonian Environmental Research Center.

Hodge, R.P. 2004. Rana aurora (Red-legged frog): geographic distribution. Herpetological Review 35:79.

MacDonald, S.O. 2003. The amphibians and reptiles of Alaska. A Field Handbook. Unpublished report to U.S. Fish and Wildlife Service, Juneau, AK.

National Aquaculture Association (NAA). 2006. Available at : http://www.nationalaquaculture.org/pdf/VHS%20in%20Great%20Lakes%20N otice%20-%208.11.06.pdf Accessed on 6/4/2007

National Oceanic and Atmospheric Administration (NOAA). 2007. Webpage on VHS located at

:http://www.glerl.noaa.gov/res/Programs/ncrais/vhs_factsheet.html. Accessed on 6/4/2007

NatureServe. 2007. NatureServe Explorer: An online encyclopedia of life [web application]. Version 6.2. NatureServe, Arlington, Virginia. Available http://www.natureserve.org/explorer.

Powers, S.P., M.A. Bishop, J.H. Grabowski and C.H. Peterson. (2006). Distribution of the invasive bivalve Mya arenaria L. on intertidal flats of southcentral Alaska. J. Sea Res. 55(3): 207-216.

Schrader, B. and P. Hennon. 2005. Assessment of invasive species in Alaska and its national forests. Available at:

http://akweeds.uaa.alaska.edu/pdfs/literature/R10_Inv_Spp_Assessmt.pdf accessed on 5/30/2007.

Secord, D., K. Hemmelgam and R. Piorkowski. 2005. Nonnative Aquatic Species that may be found in Alaska. Illustration guide.

U.S. Fish and Wildlife Service (USFWS). 2007. Alaska Maritime National Wildlife Refuge website:

http://alaskamaritime.fws.gov/whatwedo/bioprojects/restorebiodiversity/restore main.htm Accessed on 6/1/2007 Also see:

http://alaska maritime.fws.gov/wildlife-wildlands/wildlife/nonnative/invasive-aleutians.htm

U.S. Fish and Wildlife Service (USFWS). 2007. Migratory Bird Management: landbirds/raptors. Species in Alaska. Available online at: http://alaska.fws.gov/mbsp/mbm/landbirds/species.htm.

Union of Concerned Scientists (UCS). 2005. Website at: http://www.ucsusa.org/invasive_species/state-invasion-portfolios.html. Accessed on 6-6-07

United States Geological Survey (USGS). 2007. USGS Nonindigenous Aquatic Species Database, Gainesville, FL. http://nas.er.usgs.gov/

Whirling Disease Initiative (WDI). 2007. Website: http://whirlingdisease.montana.edu/about/world.htm. Accessed on 6/1/2007

APPENDIX III

Status reports for select non-native animal species of Alaska

Pacific Chorus Frog *Pseudacris regilla* (Baird and Girard, 1852)

Taxonomy

Phylum Craniata, Class Amphibia, Order Anura, Family Hylidae **Other common names:** Pacific Treefrog



Description

Adult dorsal color and pattern is highly variable; may be green- or brown-dominated (both have been seen in Alaska), with a conspicuous dark mask, undersides cream colored with yellowish hindquarters, prominent toe pads and limited webbing. Males have a round vocal sac that can balloon out to a size 3 times as large as the head when calling. Adult snout-vent length: 2-6 cm. Larvae are light greenish-gray (MacDonald 2003). Lifespan: maximum unknown.

Biology and Invasive Potential

Reproductive biology: breeds in permanent or ephemeral water bodies where egg masses are attached to submerged vegetation or on the bottom, January to August. May be sexually mature at less than one year, and multiple clutches have been documented in southern California (Perril and Daniel 1983). *Feeding habits:* adult diet is a variety of small invertebrates, larvae feed on periphyton, benthic detritus and surface diatoms and pollen.

Habitat requirements: found in a wide variety of habitats, usually among low vegetation near water: grassland, woodland, chaparral, forests, farmland. Frogs observed

in Alaska used clumps of grasses and sedges for cover adjacent to muskeg pond margins (MacDonald 2003). Breeds in marshes, lakes, ponds and slow-moving streams; sometimes breeds in weakly brackish water (Gardner 1995). Hibernates during winter in ground litter or soil; may not hibernate during mild winters on the southern coast of British Columbia (MacDonald 2003). Dispersal potential: other hylid frogs exhibit limited movements (generally a few hundred meters or less; NatureServe 2007). Potential to be spread by human activity: unlikely; but original Alaskan introduction of several dozen juvenile red-legged frogs (Rana aurora) was by a Hoonah school teacher (Hodge 2004).

Related invasive species: Red-legged frog and translocated roughskin newt (*Taricha granulosa*) are the only other introduced amphibians of Alaska; red-legged frog distribution appears to be expanding in Southeast Alaska.

Ecological Impact

Enclosure studies indicated feeding by redlegged frog tadpoles altered composition and abundance of aquatic algae, and might initiate seasonal succession of periphyton in water bodies, which in turn could result in widespread effects within the food-web (Dickman 1968). This species utilizes some habitats for breeding and foraging which are similar to native Alaskan amphibians, the wood frog (*Rana sylvatica*) and western toad (*Bufo boreas*).

Distribution and Abundance

Native and current distribution: native to western North America from Baja California to southern British Columbia, including Vancouver Island, and east to Idaho and Utah (MacDonald 2003, NatureServe 2007). Introduced from Washington State sometime around 1960 to Revillagigedo Island, Alaska, near Ward Lake, where this population has apparently remained in the



original muskeg pond system (Hodge 2004). A single individual also found recently near Juneau (Carstensen et al. 2003, AKNHP 2006). Also introduced to the Queen Charlotte Islands, British Columbia (Reimchen 1990).

Management

Management strategies have not been developed.

References

- Alaska Natural Heritage Program (AKNHP). 2006. Alaska Amphibian Database. Compiled for the Alaska Natural Heritage Program under contract with the Alaska Dept of Fish and Game. Assembled by Sanjay Pyare, University of Alaska Southeast, Juneau, AK. Carstensen, R., M. Willson and R. Armstrong. 2003. Habitat use of amphibians in northern southeast Alaska. Unpublished report to Alaska Department of Fish and Game. Juneau, AK: Discovery Southeast.
- Dickman, M. 1968. The effect of grazing by tadpoles on the structure of a periphyton community. Ecology 49: 1188-1190.
- Gardner, J.D. 1995. *Pseudacris regilla* (Pacific chorus frog): reproduction. Herpetological Review 26:32.
- Hodge, R.P. 2004. Geographic distribution. *Rana aurora* (Red-legged Frog). Herpetological Review 35: 79.

- MacDonald, S.O. 2003. The amphibians and reptiles of Alaska: a field handbook. Unpublished report to the U.S. Fish and Wildlife Service, Juneau, AK. 44 pp.
- NatureServe. 2007. Comprehensive species report: *Pseudacris regilla*. Available online at:
 - http://www.natureserve.org/explorer/.
- Perril, S.A. and R.E. Daniel. 1983. Multiple egg clutches in Hyla regilla, H. cinerea, and H. gratiosa. Copeia 1983: 513-516.
- Schrader, B. and P. Hennon. 2005. Assessment of invasive species in Alaska and its national forests. US Forest Service report.
- Reimchen, T.E. 1990. Introduction and dispersal of the Pacific treefrog, *Hyla regilla*, on the Queen Charlotte Islands, British Columbia. Canadian Field Naturalist 105: 288-290.

Photo credit: copyright Dick Cannings, <u>http://www.natureserve.org/explorer/servlet/NatureServe</u>

Alaska Natural Heritage Program Environment and Natural Resources Institute, University of Alaska Anchorage, 707 A Street, Anchorage, AK 99501

Updated January 2008

Red-legged Frog *Rana aurora* Baird and Girard, 1852

Taxonomy

Phylum Craniata, Class Amphibia, Order Anura, Family Ranidae



Description

Adult coloration is brown, gray, olive or reddish, with irregular dark spotting or blotching on the back and sides, and red coloring on lower abdomen and underside of legs. Usually has a dark mask above a whitish jaw stripe which ends before the shoulder, and is mottled blackish, red and vellow in the groin area. Legs are relatively long, eyes face outward, and dorsolateral folds are prominent. Larvae are brown with small dark spots above, creamy white flecked with spots below, and juvenile frogs may have yellow instead of red on underside of legs and in groin. Adult snout-vent length: 4-13 cm. Lifespan: maximum of 13 years in captivity (Cowan 1941).

Biology and Invasive Potential

Reproductive biology: breeds usually in permanent water bodies where eggs are attached to stiff submerged vegetation. Breeding time is March-July in northern parts of range (NatureServe 2007). Eggs hatch in 1-7 weeks and larvae metamorphose in 11-20 weeks, but may rarely overwinter in California (Fellers et al. 2001). Temperature tolerance limits for young embryos are about 4-21°C, both upper and lower limits being the lowest for any North American ranid frog (Licht 1971). Sexual maturity reached at 3-4 years of age (MacDonald 2003).

Feeding habits: adult diet primarily a wide variety of small invertebrates, larvae feed on periphyton, especially filamentous algae (COSEWIC 2004). Adults in California have preyed on mice (*Peromyscus californicus*), fish (*Gasterosteus aculeatus*) and other amphibians (*Pseudacris regilla*; Hayes and Tennant 1985).

Habitat requirements: generally in or near quiet permanent waters of streams, marshes or ponds; sometimes found in damp woods and meadows some distance from water. especially during wet weather. May also be found in ephemeral pools if water remains until late spring or summer (Biosystems Analysis 1989 in NatureServe 2007). In Washington, red-legged frog presence was positively correlated with wetland characteristics including shallow slopes, southern exposure, percentage of forest cover in surrounding area, and wetland complexity (ratio of coverage by emergent vegetation to open water; see sources in COSEWIC 2004). Hibernates during winter in ground litter or small mammal burrows near water (see sources in NatureServe 2007). Recent clearcuts provide significant movement barriers, especially in warm and dry conditions (Chan-McLeod 2003). Dispersal potential: largest documented movements are 1.1, 1.2, 1.3 and 2.4 km between capture points for 4 adults in Oregon (Hayes et al. 2001 in NatureServe 2007).

Potential to be spread by human activity: unlikely; but original introduction of several dozen froglets was by a Hoonah school teacher (Hodge 2004).

Related invasive species: Pacific chorus frog (*Pseudacris regilla*) and translocated roughskin newt (*Taricha granulosa*) are the only other introduced amphibians of Alaska; neither appears to be expanding in distribution.

Ecological Impact

Enclosure studies indicated feeding by tadpoles altered composition and abundance of aquatic algae, and might initiate seasonal succession of periphyton in water bodies, which in turn could result in widespread effects within the food-web (Dickman 1968). This species utilizes habitats for breeding and foraging which are similar to native Alaskan amphibians, the wood frog (*Rana sylvatica*) and western toad (*Bufo boreas*).

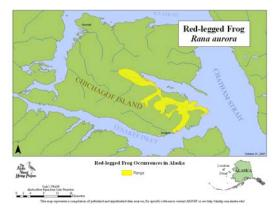
Distribution and Abundance

Native and current distribution: native to western North America from Baja California to southwestern British Columbia (NatureServe 2007), introduced from Washington State in 1982 to Chichagof Island, Alaska, southeast of Hoonah (Hodge 2004). Also recently documented on Graham Island in the Queen Charlotte Islands, British Columbia (Ovaska et al. 2002); this is also likely an introduced population (COSEWIC 2004). Population

References

- Alaska Natural Heritage Program (AKNHP). 2006. Alaska Amphibian Database. Compiled for AKNHP under contract with the Alaska Dept of Fish and Game. Assembled by Sanjay Pyare, UAS, Juneau, AK.
- Chan-McLeod, A. 2003. Factors affecting the permeability of clearcuts to redlegged frogs. Journal of Wildlife Management 67: 663-671.
- Committee on the Status of Endangered Wildlife in Canada (COSEWIC). 2004. Assessment and update status report on the red-legged frog *Rana aurora* in Canada. Ottawa.
- Cowan, I.M. 1941. Longevity of the redlegged frog. Copeia 1941: 48.
- Dickman, M. 1968. The effect of grazing by tadpoles on the structure of a periphyton community. Ecology 49: 1188-1190.
- Fellers, G.M., A.E. Launer, G. Rathbun and S. Bobzien. 2001. Overwintering

on Chichagof Island is successfully reproducing and dispersing into adjacent wetlands (Hodge 2004). Recent surveys counted 6 adults and 2 juveniles at Pavlof Harbor and river drainage, and 1 adult at Tenakee (AKNHP 2006); surveys suggest expansion of this species (Schrader and Hennon 2005).



Management

Management strategies have not been developed.

tadpoles in the California red-legged frog (*Rana aurora draytonii*). Herpetological Review 23: 156-157.

- Hayes, M.P. and M.R. Tennant. 1985. Diet and feeding behavior of the California red-legged frog, *Rana aurora draytonii* (Ranidae). The Southwestern Naturalist 30: 601-605.
- Hodge, R.P. 2004. Geographic distribution. *Rana aurora* (Red-legged Frog). Herpetological Review 35: 79.
- Licht, L.E. 1971. Breeding habits and embryonic thermal requirements of the frogs, *Rana aurora aurora* and *Rana pretiosa pretiosa*, in the Pacific Northwest. Ecology 52: 116-124.
- MacDonald, S.O. 2003. The amphibians and reptiles of Alaska: a field handbook. Unpublished report to the U.S. Fish and Wildlife Service, Juneau, AK. 44 pp.

NatureServe. 2007. Comprehensive species report: *Rana aurora*. Available online at: http://www.natureserve.org/explorer/.

Ovaska, K., L. Hyatt and L. Sopuck. 2002. *Rana aurora* (Red-legged frog). Herpetological Review 33:318. Schrader, B. and P. Hennon. 2005. Assessment of invasive species in Alaska and its national forests. US Forest Service report.

Photo credit: copyright Joshua L. Puhn, www.northwestherps.com

Alaska Natural Heritage Program Environment and Natural Resources Institute, University of Alaska Anchorage, 707 A Street, Anchorage, AK 99501

Updated January 2008

Atlantic Salmon Salmo salar Linnaeus 1758

Taxonomy

Phylum Craniata, Class Actinopterygii, Order Salmoniformes, Family Salmonidae



Description

A migratory fish (salmon). Brown, green or blue dorsally, with silver sides and white underside; black spots on back, sides and operculum. Head is small and pointed, caudal fin slightly indented. Adult total length to 150 cm, weight to 35.9 kg (Mecklenburg et al. 2002).

Biology and Invasive Potential

Reproductive biology: sexually mature adults (3-10 years) spawn in fall. Eggs hatch in early spring, young spend 1-3 years in stream rearing habitat, then move to sea for 1-6 years before returning to spawn; some adults may spawn in more than 1 year (Mecklenburg et al. 2002). In Europe, some large adults spawned biennially (Jonsson et al. 1991 in NatureServe 2007).

Feeding habits: young fish eat mainly aquatic insect larvae and terrestrial insects in freshwater habitat, sometimes fish eggs; adults eat fishes and crustacean zooplankton in salt water, do not feed in fresh water (NatureServe 2007).

Habitat requirements: in runs and pools of small to large rivers; young remain in gravelly streams 1-3 years, then enter the sea as smolts. Optimal migration habitat has a minimum of slow- or no-flow areas. At sea, adults may remain within estuary influence or move into open ocean. Freshwater spawning habitat is usually gravel substrate in a riffle above a pool; normal egg development requires water temperatures <50° F. Rearing habitat includes shallow riffle areas interrupted by pools and deep riffles: young fish require cover such as large rocks. Adults usually spawn in natal streams (NatureServe 2007). Dispersal potential: capable of ranging significant distances from apparent escape sites in the Pacific: northern limit of Atlantic salmon culture is near the northern tip of Vancouver Island, but marine and freshwater recoveries are well documented in Alaska, including far into the Bering Sea (Brodeur and Busby 1998 in Volpe et al. 2000). In native range, migrates up to thousands of km between spawning and nonspawning habitats (NatureServe 2007). Potential to be spread by human activity: escapes from aquaculture pens are primary source of wild fish in the Pacific; Atlantic salmon aquaculture occurs in Washington state and British Columbia (McKinnell et al. 1997).

Ecological Impact

There is potential for competition with native populations of salmonids in Alaska's freshwater and marine habitats (Wing et al. 1992, Volpe et al. 2000, Mecklenburg et al. 2002). Competition could occur between adults for food resources at sea, and for spawning habitat (between adults), juvenile habitat and food resources in freshwater (Wing et al. 1992). A study of interactions between adult Atlantic and Pacific coho salmon (Oncorhynchus kisutch) suggests coho salmon would be more aggressive competitors for redd sites (Gruenfeld 1977 in Wing et al. 1992), and a study of juvenile interactions between Atlantic salmon, steelhead (O. mykiss) and coho shows the 3 species distribute themselves differently within a stream and that coho and steelhead would likely displace Atlantic salmon parr from preferred habitats (Gibson 1981, see Wing et al. 1992 for additional sources); however, a constant flow of Atlantic salmon escapees or reproducing populations could have an important effect on native salmonids in every habitat and lifestage. Atlantic salmon are genetically incompatible with Pacific salmonids (Wing et al. 1992), so viable hybridization is not a threat. Disease and parasite transmission, especially from hatchery escapees, may be a concern.

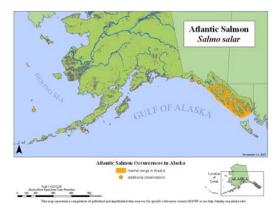
Distribution and Abundance

Native and current distribution: native to both sides of the North Atlantic ocean with range in the western Atlantic south to the Connecticut River (Mecklenburg et al. 2002). Introduced in the Pacific Ocean, mostly as escapees from aquaculture farms in Washington and British Columbia; first reported escape of Atlantic salmon in the Pacific occurred in 1988 (McKinnell et al. 1997), with increasing numbers of escapees annually and a reported 7,472 escapees in 1997 (Volpe et al. 2000). Well-documented in both marine and freshwater environments of Pacific coastal British Columbia and Alaska (first record in Alaska in 1990; Wing et al. 1992), with the first observation of

References

- Fay, V. 2002. Alaska aquatic nuisance species management plan. Alaska Department of Fish and Game, Juneau, AK.
- McKinnell, S., A.J. Thomson, E.A. Black, B.L. Wing, C.M. Guthrie, J.F. Koerner, and J.H. Helle. 1997. Atlantic salmon in the North Pacific. Aquaculture Research 28: 145-157.
- Mecklenburg, C.W., T.A. Mecklenburg and L.K. Thorsteinson. 2002. Fishes of Alaska. American Fisheries Society. Bethesda, MD. 1037 pp.
- Morrow, J.E. 1980. The freshwater fishes of Alaska. Alaska Northwest Publishing Co., Anchorage, AK. 248 pp.
- NatureServe. 2007. NatureServe Explorer: An online encyclopedia of life [web

natural reproduction occurring in British Columbia's Tsitika River in 1998 (Volpe et al. 2000).



Management

Netting, electrofishing, complete draining of a water body, and chemical (rotenone) applications are known methods for fish eradication, but all of these affect native as well as introduced species.

application]. Version 6.2. NatureServe, Arlington, Virginia. Available http://www.natureserve.org/explorer.

- Schrader, B. and P. Hennon. 2005. Assessment of invasive species in Alaska and its national forests. US Forest Service report.
- Volpe, J.P., E.B. Taylor, D.W. Rimmer and B.W. Glickman. 2000. Evidence of natural reproduction of aquacultureescaped Atlantic salmon in a coastal British Columbia river. Conservation Biology 14: 899-903.
- Wing, B.L., C.M. Guthrie and A.J. Gharrett. 1992. Atlantic salmon in marine waters of southeastern Alaska. Transactions of the American Fisheries Society 121: 814-818.

Photo credit: U.S. Fish and Wildlife Service Image Library, http://www.fws.gov/dls/

Alaska Natural Heritage Program Environment and Natural Resources Institute, University of Alaska Anchorage, 707 A Street, Anchorage, AK 99501

Updated January 2008

Northern Pike Esox lucius Linnaeus 1758

Taxonomy

Phylum Craniata, Class Actinopterygii, Order Esociformes, Family Esocidae



Description

An elongate, moderately compressed fish with a long, flattened snout, forked caudal fin and large prominent teeth; coloration is dark grayish green or brown dorsally, creamy white ventrally, with irregular rows of yellow spots on sides (Mecklenburg et al. 2002, SANPCC 2007).

Biology and Invasive Potential

Reproductive biology: sexually mature adults (3-5+ years of age in Alaska, 1+ years elsewhere) spawn once per year in shallow marshy areas in early spring. Spawning occurs during daylight and females lay 2,000-600,000 eggs, which hatch in 1-4 weeks (slower development in colder temperatures); young fish remain at spawning site for several weeks. Often return to same spawning site year after year (Morrow 1980, SANPCC 2007). Feeding habits: young fish eat zooplankton and aquatic insects, then shift to fish and other small vertebrates; adults are opportunistic predators of vertebrates small enough to be engulfed: primarily fish, as well as waterfowl, amphibians, small mammals, cravfish and insects (Morrow 1980, SANPCC 2007).

Habitat requirements: usually in clear vegetated lakes, marshes, streams and small to large rivers, moving inshore or upstream to marsh areas to spawn. Spawns in marshy areas with shallow water, emergent vegetation and mud bottoms (Morrow 1980, Mecklenburg et al. 2002). Pike have broad physio-chemical tolerances and can survive in very low dissolved oxygen conditions and salt water; occur in salinities as high as 10 ppt, and reproduce in salinities as high as 7 ppt (Scott and Crossman 1973 in SANPCC 2007).

Dispersal potential: migrate locally between spawning and nonspawning habitats. A tagging study at Minto Flats, Alaska, found that 36% of fish observed moved >16 km during one summer, and one fish moved 288 km downstream in 10 months (Cheney 1971 in Morrow 1980).

Potential to be spread by human activity: anglers have illegally stocked northern pike in Alaska lake systems by hand and floatplane, and apparently continue to do so (Fay 2002).

Ecological Impact

Introduced pike establish readily in lake and river systems, prey on native fish, amphibians, waterfowl and small mammals, and have few natural predators where they are introduced (Fay 2002, Schrader and Hennon 2005, ADFG 2007). An extreme example estimated 1.5 million waterfowl were consumed by northern pike in a Michigan wildlife refuge, even though fish were their primary prey (Lagler 1956 in SANPCC 2007). In Alaska, pike consume stocked and native salmon, trout and whitefish, affecting total populations of these fish in watersheds where they have become established (ADFG 2007); reduced salmon numbers as a result of pike predation can lead to competition among native salmon predators, loss of nutrient inputs, and overall reduction in ecosystem productivity (SANPCC 2007). The Alaska Aquatic Nuisance Species Management Plan identified the northern pike as the species of greatest immediate concern (Fay 2002).

Distribution and Abundance

Native and current distribution: native to Eurasia and North America east of the continental divide; in Alaska, native to drainages north of the Alaska Range and in the Ahrnklin River drainage (Fay 2002, Mecklenburg et al. 2002). First introduced into a lake in the Susitna River drainage via floatplane in the 1950s; now found throughout this drainage, in the Matanuska-Susitna Valley, Anchorage area, parts of the Kenai Peninsula, and a small pond system in Yakutat (Schrader and Hennon 2005). Not yet found in the Copper River system, which has much potential northern pike habitat.



Management

The Alaska Department of Fish and Game (ADFG) monitors the spread of northern pike into new areas through routine sampling of fish populations and reports from the general public. Transporting or stocking non-native fish is illegal in Alaska (State regulation 5 AAC 41.005); ADF&G works with the Alaska State Troopers' Bureau of Wildlife Enforcement to prosecute people who illegally stock fish, and has relaxed pike fishing regulations in Southcentral Alaska, encouraging anglers to catch and keep introduced pike (ADFG 2007). Public education programs may help identify recent introductions and prevent future ones. Netting, electrofishing, complete draining of a water body, and chemical (rotenone) applications are known eradication methods, with complete draining and rotenone being the only effective techniques for completely removing this species from a lake or contained system (ADFG 2007).

References

- Alaska Department of Fish and Game (ADFG). 2007. Pike: what is the concern? Available online at: <u>http://www.sf.adfg.state.ak.us/region2/pi</u> <u>ke/</u>. Accessed 12Sep2007.
- Fay, V. 2002. Alaska aquatic nuisance species management plan. Alaska Department of Fish and Game, Juneau, AK.
- Mecklenburg, C.W., T.A. Mecklenburg and L.K. Thorsteinson. 2002. Fishes of Alaska. American Fisheries Society. Bethesda, MD. 1037 pp.

- Morrow, J.E. 1980. The freshwater fishes of Alaska. Alaska Northwest Publishing Co., Anchorage, AK. 248 pp.
- Schrader, B. and P. Hennon. 2005. Assessment of invasive species in Alaska and its national forests. US Forest Service report.
- Southcentral Alaska Northern Pike Control Committee (SANPCC). 2007. Management plan for invasive northern pike in Alaska. Report prepared for the Alaska Department of Fish and Game's Sport Fish Division, Anchorage, AK.

Photo credit: USFWS National Image Library, public domain still photo: http://www.fws.gov/dls/

Alaska Natural Heritage Program Environment and Natural Resources Institute, University of Alaska Anchorage, 707 A Street, Anchorage, AK 99501

Updated January 2008

Amber-marked Birch Leafminer Profenusa thomsoni (Konow, 1886)

Taxonomy

Phylum Arthropoda, Class Insecta, Order Hymenoptera, Family Tenthredinidae **Other common names:** Amber-marked Leafminer



Description

Sawflies are closely related to bees and wasps; adults are small (1/8 to ¼ in. long), black, fly-like insects. Larvae are legless, caramel-colored with a brown head and glossy appearance (IPM of Alaska 2003, Natural Resources Canada 2007).

Biology and Invasive Potential

Reproductive biology: one generation produced per year; adults (almost always all females - likely parthenogenic reproduction) lay eggs inside small cuts made in new or fully grown leaves, which hatch several weeks later. Larvae feed on interior tissue between upper and lower leaf surfaces, creating kidney-shaped "mines". When fully grown, they drop to the ground and overwinter as prepupae in the soil layer below ground litter, to emerge as adults when trees are beginning to leaf out, in May to late June/early July (IPM of Alaska 2003, Natural Resources Canada 2007). *Feeding habits:* larvae feed on leaves of all birch species occurring in Alaska (Betula spp.; Schrader and Hennon 2005).

Habitat requirements: prefers shaded or semi-shaded foliage on small trees (Natural Resources Canada 2007).

Dispersal potential: a mark-releaserecapture experiment showed adults capable of dispersing over 100m in 2 days (McQueen 1995).

Potential to be spread by human activity: can be spread via movement of nurserylandscape stock plants as well as by "hitchhiking" on or in vehicles along road corridors; over 20% of roadways surveyed in Alaska had evidence of this species' presence, but primarily in or near major urban centers or recreation areas (USFS 2007).

Related invasive species: another birchleafmining sawfly, *Fenusa pusilla* also attacks birch species in Alaska but is apparently still rare in occurrence (USFS 2007).

Ecological Impact

Larval feeding causes blotch "mines"; severe infestation causes brown leaves and defoliation, and infested trees may be more susceptible to infestation by other insects, but mortality of affected trees has not been proven (MacQuarrie et al. 2004, USFS 2007). Ants prey on larvae (Pezzolesi and Hagar 1994).

Distribution and Abundance

Native and current distribution: native to Europe, introduced to North America in the early 1900's likely via nursery stock. First identified in Alaska in the 1990's where it attacked urban birch trees in the Anchorage area (MacQuarrie et al. 2004). Ground surveys of major highways and many secondary roads in Alaska show the current population infesting about 140,000 acres of birch forest, similar to infestation levels of the past 2 years, with new populations found in the Fairbanks area and the Kenai Peninsula (USFS 2007).



Management

A cooperative birch leafminer biological control program was started in Anchorage in 2003, and increasing numbers of the parasitoid wasp *Lathrolestes luteolator* from

References

Integrated Pest Management (IPM) of Alaska. 2003. The problem: birch leafminers.

http://ipmofalaska.homestead.com/files/l eafminers.html. Accessed 15Aug2007.

- MacQuarrie, C., D. Langor, E. Holsten, J. Spence, S. Digweed, and D. Williams. 2004. Aesthetic pests of urban birch: biological control of birch leafminer in Anchorage, Alaska. Abstract presented at the 2004 annual meeting of the Entomological Society of America meeting, November 2004.
- McQueen, R. 1995. Management of birch leaf miners in northern cities. Abstract of paper submitted. Proceedings of the 42nd annual meeting of the Entomological

Canada have been released in the last 3 years (458 individuals in 2006; MacQuarrie 2004, USFS 2007). Native wasp parasitoids likely limit leafminer populations as well, but have not stopped their spread. One study recommended use of sticky traps to catch dispersing adults in urban birch stands (McQueen 1995). Chemical control options include systemic and topical insecticides and horticultural oils (IPM of Alaska 2003). Removing leaf litter and burning or raking 1-2 in. of soil beneath infested trees helps to destroy overwintering leafminer pupae (IPM of Alaska 2003). Thousands of dollars are spent on pesticides annually to control P. thomsoni infestations on urban trees of Alaska (USFS 2007).

Society of Alberta, February 1995, Canmore, Alberta.

- Natural Resources Canada. 2007. Insects and diseases of Canada's forests: ambermarked birch leafminer. <u>www.nrcanrncan.gc.ca</u>. Accessed 10sep2007.
- Pezzolesi, L. and B. Hager. 1994. Ant predation on two species of birch leafmining sawflies. American Midland Naturalist 131: 156-168.
- Schrader, B. and P. Hennon. 2005. Assessment of invasive species in Alaska and its national forests. US Forest Service report.
- U.S. Forest Service (USFS). 2007. Forest health conditions in Alaska – 2006. USDA Forest Service Report.

Photo credit: Therese Arcand, copyright Natural Resources Canada, www.nrcan-rncan.gc.ca.

Alaska Natural Heritage Program Environment and Natural Resources Institute, University of Alaska Anchorage, 707 A Street, Anchorage, AK 99501

Updated January 2008

Birch Leafminer *Fenusa pusilla* (Lepeletier)

Taxonomy

Phylum Arthropoda, Class Insecta, Order Hymenoptera, Family Tenthredinidae

Description

Sawflies are closely related to bees and wasps; adults are small (3 mm long), black, fly-like insects. *Fenusa.pusilla* larvae are legless, about 6 mm long, flattened, and white to pale green marked with black spots on the lower side of the thorax and first abdominal segment (Furniss and Carolin 1977).

Biology and Invasive Potential

Reproductive biology: two or more generations produced per year; females lay eggs on newly expanding leaves. Larvae feed on interior tissue between upper and lower leaf surfaces, creating blotch-shaped "mines". When fully grown, they drop to the ground and overwinter as prepupae in the soil layer below ground litter, to emerge as adults when trees are beginning to leaf out, in May to June (UA 2007). Outside Alaska, a second generation of larvae emerges about 2 weeks after the first and only the last generation overwinters; there appears to be only one generation per year in AK (UA 2007).

Feeding habits: larvae feed on leaves of birch species, both wild and ornamental (*Betula* spp.; Furniss and Carolin 1977, UA 2007).

Habitat requirements: needs members of the family Betulaceae as hosts.

Dispersal potential: a mark-releaserecapture experiment showed adults of another birch leafminer species (*Profenusa thomsoni*) capable of dispersing over 100 m in 2 days (McQueen 1995).

Potential to be spread by human activity: can be spread via movement of nurserylandscape stock plants as well as by "hitchhiking" on or in vehicles along road corridors. *Related invasive species:* the amber-marked birch leafminer (*P. thomsoni*) also attacks birch species in North America and is much more widespread and destructive in Alaska (USFS 2007).

Ecological Impact

Larval feeding causes blotch "mines"; severe infestation causes brown leaves and defoliation, and infested trees may be more susceptible to infestation by other insects. Ants prey on larvae (Pezzolesi and Hagar 1994).

Distribution and Abundance

Native and current distribution: native to Europe, introduced to North America in the early 1900s. Birch-mining sawflies first observed in Alaska in the 1990s (primarily in the Anchorage area, also north to Fairbanks, east to Glennallen and south to Haines and Skagway); leafminer damage was assumed from *F. pusilla*, but in 2002 the major culprit was positively identified as *P. thomsoni*, and *F. pusilla* determined to be present but very rare and only found in the Anchorage area (CABI 2003).



Management

The parasitoid *Lathrolestes nigricollis* is specific to *F. pusilla* in Europe and has been released in eastern Canada and northeastern USA with excellent results (CABI 2003). A cooperative birch leafminer biological control program was started in Anchorage in 2003, and increasing numbers of the parasitoid wasp *Lathrolestes luteolator* (specific to *P. thomsoni*, not *F. pusilla*) from Canada have been released in the last 3 years (458 individuals in 2006; MacQuarrie 2004, USFS 2007). Native wasp parasitoids likely limit leafminer populations as well. One study recommended use of sticky traps

References

CABI Bioscience. 2003. Birch sawflies seen off. Biocontrol News and Information, Vol. 24.

http://www.pestscience.com/BN!@\$_4/ Gennews.htm.

- Furniss, R.L. and V.M. Carolin. 1977. Western forest insects. USDA Forest Service Miscellaneous Publication No. 1339.
- Integrated Pest Management (IPM) of Alaska. 2003. The problem: birch leafminers.

http://ipmofalaska.homestead.com/files/l eafminers.html. Accessed 15Aug2007.

MacQuarrie, C., D. Langor, E. Holsten, J. Spence, S. Digweed, and D. Williams. 2004. Aesthetic pests of urban birch: biological control of birch leafminer in Anchorage, Alaska. Abstract presented at the 2004 annual meeting of the to catch dispersing adults in urban birch stands (McQueen 1995). Chemical control options include systemic and topical insecticides and horticultural oils (IPM of Alaska 2003). Removing leaf litter and burning or raking 1-2 in. of soil beneath infested trees helps to destroy overwintering leafminer pupae (IPM of Alaska 2003).

Entomological Society of America meeting, November 2004.

- McQueen, R. 1995. Management of birch leaf miners in northern cities. Abstract of paper submitted. Proceedings of the 42nd annual meeting of the Entomological Society of Alberta, February 1995, Canmore, Alberta.
- Pezzolesi, L. and B. Hager. 1994. Ant predation on two species of birch leafmining sawflies. American Midland Naturalist 131: 156-168.
- University of Alberta (UA). 2007. Entomology collection: species page – *Fenusa pusilla*. http://www.entomology.ualberta.ca.
 - http://www.entomology.ualberta.ca.
- U.S. Forest Service (USFS). 2007. Forest health conditions in Alaska – 2006. USDA Forest Service Report.

Alaska Natural Heritage Program Environment and Natural Resources Institute, University of Alaska Anchorage, 707 A Street, Anchorage, AK 99501

Updated January 2008

Chinese Mitten Crab *Eriocheir sinensis* (Milne-Edwards, 1854)

Taxonomy

Phylum Arthropoda, Class Malacostraca, Order Decapoda, Family Varunidae



Description

A light brown crab with distinct hairy claws (of equal size) with white tips, a smooth round carapace, a notch between the eyes, 4 lateral carapace spines, and a maximum carapace width of around 80-88 mm (Normant et al. 2000, GISD 2006).

Biology and Invasive Potential

Reproductive biology: a catadromous crab; adults breed and deposit eggs (females carry 250,000-1 million eggs) in saline waters, pelagic larvae hatch in spring and metamorphose there, then migrate into brackish and fresh waters. Juveniles spend 1-5 years in freshwater streams, then migrate in autumn/winter to salt water at sexual maturity to reproduce (Rudnick et al. 2003, GISD 2006). Thought to have only one reproductive period; males die after mating, leaving females to brood eggs (NHM 2007).

Feeding habits: omnivorous; juveniles eat primarily vegetation, as they mature they increasingly prey on small invertebrates. Also consume detritus, fish and other crustaceans (GISD 2006).

Habitat requirements: Aquatic. Temperate climates, but tolerates a wide range of abiotic conditions, including water temperatures, salinities (possibly reproduce in brackish as well as saline waters), and

highly modified or polluted aquatic habitats (Rudnick et al. 2003, GISD 2006). Dispersal potential: juveniles migrate extraordinary distances in freshwater before returning to marine environments to reproduce; migrations of 1,500 km recorded in China (NHM 2007) and 800 km in the Czech Republic (Normant et al. 2000). Between 1992 and 2001, this species spread from initial introduction to an established population covering several thousand km² around the San Francisco Bay (Rudnick et al. 2003). Moves up and downstream in streams and rivers, but may also leave the water, cross dry land and enter a new river system (NHM 2007).

Potential to be spread by human activity: may be spread in ship ballast water, on hulls of ships and boats, or by illegal importation for sale as a market delicacy. Related invasive species: Eriocheir japonicus, Eriocheir leptognathus, Eriocheir rectus (GISD 2006).

Ecological Impact

May eat and/or outcompete native freshwater crustaceans or other invertebrate species, affecting natural communities and commercial fisheries. Steals bait and damages fishing gear. Juveniles form dense colonies and create burrows in stream banks and intertidal portions of streams; this process has undermined the integrity of stream banks and levees, and even caused collapse in some areas where the crab has been introduced (Rudnick et al. 2003, GISD 2006).

Distribution and Abundance

Native and current distribution: native to China. Introduced in Europe (from Finland across Russia and down to France, with southernmost Atlantic records from Portugal and southern France) and in North America (reports from Hawaii, the Mississippi River, Lake Erie, the Columbia River Basin, and the only established population in the San Francisco Bay area; Rudnick et al. 2003, GISD 2006). Not yet reported from Alaska, but noted as a species of concern (Schrader and Hennon 2005).

Management

Prevention and early detection of this species are key, as control is difficult due to the crab's abundance, ubiquity, high reproductive rate, and wide range of physiological tolerances (Rudnick et al. 2003). Physical trapping of crabs has not been sufficient to mitigate damage caused. In Germany, electrical screens were installed on river bottoms to prevent crab migration by pulsing the screens every 1-2 seconds to disable and kill crabs; this method met with little success (McEnnulty et al. 2001 *in* GISD 2006). Commercial targeting of mitten crabs for fishing has been proposed in England, to take pressure off native plants and animals at risk from advancing crab populations (GISD 2006).

References

- Global Invasive Species Database (GISD). 2006. *Eriocheir sinensis* (crustacean). Available online at: http://www.invasivespecies.net.
- Natural History Museum, London (NHM). 2007. Chinese mitten crabs. Available online at: <u>http://www.nhm.ac.uk</u>.
- Normant, M., A. Wiszniewska, and A. Szaniawska. 2000. The Chinese mitten crab *Eriocheir sinensis* (Decapoda:

Grapsidae) from Polish waters. Oceanologia 42: 375-383.

- Rudnick, D.A., K. Hieb, K.F. Grimmer, and V.H. Resh. 2003. Patterns and processes of biological invasion: the Chinese mitten crab in San Francisco Bay. Basic and Applied Ecology 4: 249-262.
- Schrader, B. and P. Hennon. 2005. Assessment of invasive species in Alaska and its national forests. U.S. Forest Service report.

Photo credit: New Zealand Ministry of Fisheries, obtained at: <u>http://massbay.mit.edu/exoticspecies/seafood/index.html</u>.

Alaska Natural Heritage Program Environment and Natural Resources Institute, University of Alaska Anchorage, 707 A Street, Anchorage, AK 99501

Forest Tent Caterpillar Malacosoma disstria Hübner, 1820

Taxonomy

Phylum Mandibulata, Class Insecta, Order Lepidoptera, Family Lasiocampidae

Description

Larvae have a dark gray to black background body color, highlighted by broad, pale blue lines and thin, broken vellow lines extending along each side; on the back of each abdominal segment is a distinct whitish keyhole-shaped marking. Larvae have many whitish hairs, and grow to a mature length of 50-64 mm (Batzer and Morris 1978, Meeker 2001). Adult moths are stout-bodied, tan or buff-colored with 2 darker, thin parallel lines extending across mid-portion of each forewing; wingspan is 25-38 mm (Furniss and Carolin 1977, Batzer and Morris 1978). Despite its name, this species does not form a true tent, but rather larvae spin silken mats on tree branches or trunks.

Biology and Invasive Potential

Reproductive biology: one generation per year. Larvae emerge from egg masses in spring as buds form on host trees, feed gregariously and develop through 5 larval instars, then pupate in silken cocoons located in leaves or crevices over 10-14 days. Adult moths emerge, mate and females oviposit masses of 100-350 eggs encircling small twigs, where embryos develop into larvae which overwinter (Batzer and Morris 1978, Meeker 2001). In native range, populations often have cyclic outbreaks every 6 to 16 years, subsiding usually after 2 to 4 years of heavy defoliation (see sources in Meeker 2001).

Feeding habits: adults do not feed; larvae consume buds, leaves and flowers of a variety of host plants, primarily broadleaved trees. Preferred species in the northwestern United States and western Canada include members of the genera *Populus, Salix, Alnus, Betula, Prunus* and *Quercus* (Furniss and Carolin 1977, Collman and Antonelli 1996).

Habitat requirements: requires host trees or shrubs for larvae to feed, but may also consume foliage of wild and ornamental shrubs or cultivated fruits and vegetables after stripping host trees (Batzer and Morris 1978). Freezing temperatures during winter or spring can kill many larvae (e.g., a late or hard freeze following larval emergence), as can extremely high or low temperatures kill adult moths (Meeker 2001).

Dispersal potential: strong winds can carry moths many miles, and great numbers are attracted to lights (Batzer and Morris 1978). *Potential to be spread by human activity:* can be spread via movement of nurserylandscape stock plants.

Related invasive species: the western tent caterpillar (*M. californicum*) has been introduced to and eradicated from the Anchorage area, Alaska, multiple times in recent years (Schrader and Hennon 2005); eastern tent caterpillar (*M. americanum*) occurs in the eastern U.S.

Ecological Impact

Larvae can substantially or completely defoliate some host trees; mortality does not usually result except where outbreaks last many years or host species exist in stressed condition or at the edge of their range (Batzer and Morris 1978, Meeker 2001). Larvae are preyed upon by insectivorous birds, parasitized by certain flies and wasps, and attacked by some viruses. Hairs of the larvae are irritating to potential predators, and there are reports of miscarriages in horses after pregnant mares consumed caterpillars on foliage (Mitton 2005).

Distribution and Abundance

Native and current distribution: similar to the western tent caterpillar, this species is native to North America and occurs in southern Canada and the continental U.S., but not yet in Alaska, although it is a likely future invader (Furniss and Carolin 1977, Meeker 2001, USFS 2007).

Management

Most control measures are impractical for use in large-scale outbreaks. Prior to larvae emergence, branches bearing egg masses can be manually pruned and destroyed; this is the preventive and least toxic approach

References

- Batzer, H.O. and R.C. Morris. 1978. Forest tent caterpillar. U.S. Dept. of Agriculture, Forest Service, Forest insect and disease leaflet 9. Available online at: <u>http://www.na.fs.fed.us/spfo/pubs/fidls/ft</u> <u>c/tentcat.htm. Accessed 19Sep2007</u>.
- Collman, S.J. and A. Antonelli. 1996. Gardening in Western Washington: biology and control of tent caterpillars. Washington State University Extension, Western Washington. Available online at: <u>http://gardening.wsu.edu/library</u>.
- Furniss, R.L., and V.M. Carolin. 1977. Western forest insects. USDA Forest Service, Miscellaneous publication no. 1339. Washington, D.C.
- Meeker, J.R. 2001. Featured creatures: forest tent caterpillar. University of Florida Dept. of Entomology and Nematology, Division of Plant Industry. Available online at:

(Meeker 2001). Before emergence, tree trunks can be banded with sticky material such as Tanglefoot, which will trap caterpillars and prevent them from ascending and descending trees. Chemical controls are also available; evenings and early mornings are the best times to prune or spray because larvae tend to congregate in silken nests at night (WSU 1996).

http://creatures.ifas.ufl.edu/trees/forest_te nt_caterpillar.htm.

- Mitton, J. 2005. Tents of silk. June 10, 2005 column in The Daily Camera. Dept. of Ecological and Evolutionary Biology, University of Colorado at Boulder. Available online at: <u>http://stripe.colorado.edu/~mitton/Silk.ht</u> m.
- Schrader, B. and P. Hennon. 2005. Assessment of invasive species in Alaska and its national forests. US Forest Service report.
- Washington State University (WSU). 1996. Gardening in Western Washington: biology and control of tent caterpillars. Available online at: <u>http://gardening.wsu.edu/library/inse003/</u> inse003.htm. Accessed 19Sep20207.
- U.S. Forest Service (USFS). 2007. Forest health conditions in Alaska – 2006. USDA Forest Service Report.

Alaska Natural Heritage Program Environment and Natural Resources Institute, University of Alaska Anchorage, 707 A Street, Anchorage, AK 99501

Gypsy Moth Lymantria dispar (Linnaeus, 1759)

Taxonomy

Phylum Arthropoda, Class Insecta, Order Lepidoptera, Family Lymantriidae **Other common names:** Asian gypsy moth, European gypsy moth



Description

Adult male moths are brown with a darker brown pattern on their wings (wingspan 35-40 mm); females are slightly larger (wingspan to 65 mm) and nearly white, with a few dark markings on their wings. Newly hatched larvae are black and hairy, later developing a mottled yellow to gray pattern with tufts of stiff hairs and 2 rows of blue then red spots along the back (mature larva length 40-65 mm; GISD 2006, Natural Resources Canada 2007).

Biology and Invasive Potential

Reproductive biology: one generation produced per year; females lay one egg mass containing 500-1,500 eggs on tree trunks, eggs overwinter and hatch in spring/early summer. Larvae go through 5 (European strains of the species) or 6-7 instars (Asian strains), then pupate in late summer (GISD 2006, Natural Resources Canada 2007). Females of Asian strains are capable of flight, but European strain females are too heavy to fly, and often deposit eggs near the pupation site.

Feeding habits: larvae feed on leaves of over 500 varieties of hardwood trees and shrubs (GISD 2006). Preferred species found in Alaska include alder, birch, aspen, poplar, willow, hemlock, larch and fir (Liebhold 2003, GISD 2006, Natural Resources Canada 2007). Habitat requirements: temperate forests; outbreaks occur where host species comprise >20% basal area (GISD 2006). Larvae often feed at night and congregate in shady areas during the day, particularly in litter near trunks of affected trees (Natural Resources Canada 2007).

Dispersal potential: late instar larvae may crawl up to 100 m, and newly hatched caterpillars travel to tops of trees and are carried by wind, sometimes for miles (GISD 2006).

Potential to be spread by human activity: larvae may attach to people or objects; egg masses are tolerant of extreme temperatures and moisture and may be transported on logs, lawn furniture, nursery stock, pallets, shipping containers, hulls of ships, etc. (APHIS 2003 in GISD 2006). *Balated invasiva species*; nun moth

Related invasive species: nun moth (*Lymantria monacha*) and rosy gypsy moth (*L. mathura*), neither yet found in Alaska (USFS 2007), but occur in Europe and Asia (CFIA 2007).

Ecological Impact

At low densities this species causes no discernible damage; during outbreaks (typically lasting 1-5 yrs) larval feeding may completely defoliate host trees, and cause reduced tree growth, crown dieback and tree mortality (GISD 2006). Mammal, bird and insect species diversity and composition may be altered during outbreaks through reduction in shelter, food and other benefits provided by host trees. Mammals and birds prey on adult moths, less on larvae as they are covered in dense hairs which may be irritating.

Distribution and Abundance

Native and current distribution: native to southern Europe, northern Africa, central and southern Asia and Japan. European strain has been introduced to eastern North America, and is spreading west and south (GISD 2006); also several Asian strain populations have been discovered in the U.S and Canada recently (Liebhold 2003). A single male moth was found at a campground in south Fairbanks, Alaska in 2006 (USFS 2007).



Management

Annual surveys are conducted in the U.S. and Canada using pheromone traps (Natural Resources Canada 2007); in Alaska a cooperative monitoring program (USFS and

References

Canadian Food Inspection Agency (CFIA). 2007. Plant pests. Available online at: <u>http://www.inspection.gc.ca</u>.

Global Invasive Species Database (GISD). 2006. Lymantria dispar (insect). Available online at: http://www.invasivespecies.net.

Liebhold, S. 2003. Gypsy moth in North America. USDA Forest Service

the Animal and Plant Health Inspection Service, APHIS) is in effect and surveys several locations in the state (USFS 2007). Preventive measures include thinning stands to reduce proportion of host species, and in New Zealand, quarantining ships offshore while inspections are made for egg masses. Physical removal of egg masses and trapping of adults and larvae is possible on a small scale. Aerial spraying of pesticides is the most common method for eradicating new isolated populations and for suppressing outbreaks in low density populations. Also common is spraying of the Bacillus thuringiensis (Bt) bacteria, which produces a toxin that suppresses caterpillars' appetites, causing them to starve and die in usually 7-10 days (APHIS 2003 in GISD 2006). Over the last 20 years, several millions of acres of forest land have been sprayed with pesticides in the U.S. (Liebhold 2003).

Northeastern Research Station (Forestry Sciences Laboratory).

- Natural Resources Canada. 2007. Insects and diseases of Canada's forests: Gypsy moth. Available online at: http://www.nrcan-rncan.gc.ca.
- U.S. Forest Service (USFS). 2007. Forest health conditions in Alaska – 2006. USDA Forest Service Report.

Photo credit: USFWS Digital Image Library, available online at: http://www.fws.gov/dls/.

Alaska Natural Heritage Program Environment and Natural Resources Institute, University of Alaska Anchorage, 707 A Street, Anchorage, AK 99501

Larch Sawfly Pristiphora erichsonii (Hartig)

Taxonomy

Phylum Arthropoda, Class Insecta, Order Hymenoptera, Family Tenthredinidae



Description

A wasp-like insect, the adult is black with a broad orange or brownish band across the abdomen, 5-9 mm long, with black (female) or orange (male) antennae. Larvae are grayish-green above and cream-colored below, with black heads and 7 pairs of abdominal prolegs, and measure up to 18 mm long (Drooz 1960, IPM of Alaska 2003, Natural Resources Canada 2007).

Biology and Invasive Potential

Reproductive biology: primarily parthenogenetic. Adults (almost always all females) lay eggs on new shoots, which hatch in 1-2 weeks. Larvae move to older shoots to feed, then drop to the ground when mature to overwinter as prepupae in soil below the litter layer (Drooz 1960, Furniss and Carolin 1977).

Feeding habits: larvae feed in groups on leaves of larch or tamarack (*Larix* spp.). In Alaska native larch forest species may be preferred over imported ornamental trees (Rozell 1996).

Habitat requirements: larch is a shadeintolerant pioneer tree species, which grows at the edge of its range in Alaska in moist, boggy habitat. The larch sawfly has attacked larch trees of all ages in Alaska (Rozell 2000, 2007). Harsh winter weather with low snowfall and mortality from parasites during the overwintering stage are the most important natural controls for this species' populations (USFS 2001). *Dispersal potential:* unknown. *Potential to be spread by human activity:* can be spread via movement of nurserylandscape stock plants such as the Siberian larch (*Larix sibirica*; Rozell 2000). *Related invasive species:* several species of birch leafmining sawflies have increased in Alaska recently: *Profenusa thomsoni* and *Fenusa pusilla* (USFS 2007).

Ecological Impact

Egg-laying causes shoots to curl as they grow, and larval feeding causes defoliation (although trees may refoliate after a few weeks); attacked trees may be more susceptible to infestation by other insects, and sustained infestations have caused mortality of up to 80% of the adult tamarack in Alaska in the last decade (USFS 2001, IPM of Alaska 2003, Rozell 2007). Larvae are preyed upon by insectivorous birds.

Distribution and Abundance

Native and current distribution: believed to be native to Europe, this species was first recorded from North America in 1880 and in Alaska in 1965 (Furniss and Carolin 1977, Cloutier and Filion 1991, USFS 2001). It now occurs throughout Canada and the northeastern U.S. Outbreaks first recorded in interior Alaska forests in 1993, in the Matanuska-Susitna Valley and Anchorage Bowl in 1999 (ornamental trees), Kenai Peninsula in 2001 (ornamental trees) and by 2007 the entire distribution of tamarack in the state (>1,000,000 acres) was affected, with up to 80% of trees killed (USFS 2001, Rozell 2007).



Management

Removing leaf litter and burning or raking 1-2 in. of soil beneath infested trees helps to destroy overwintering pupae (USFS 2001, IPM of Alaska 2003). High-pressure water spray or handpicking can remove larvae from needles; this is useful only for small and ornamental trees. Chemical control options include systemic and topical insecticides (IPM of Alaska 2003). USFS biologists are considering removal of some small trees for future genetic conservation and to protect against permanent decimation of Alaska's tamarack population (Rozell 2001).

References

- Cloutier, C. and L. Filion. 1991. Recent outbreak of the larch sawfly, *Pristiphora erichsonii* (Hartig), in subarctic Quebec. Can. Ent. 123: 611-619.
- Drooz, A.T. 1960. The larch sawfly, its biology and control. USDA Forest Service Technical Bulletin No. 1212. U.S. Government Printing Office, Washington, D.C.
- Furniss, R.L., and V.M. Carolin. 1977. Western forest insects. USDA Forest Service, Miscellaneous publication no. 1339. Washington, D.C.
- Integrated Pest Management (IPM) of Alaska. 2003. The problem: larch sawfly. <u>http://ipmofalaska.homestead.com/files/l</u> archsawfly.html. Accessed 15Aug2007.
- Natural Resources Canada. 2007. Conifer defoliating insects of British Columbia: larch sawfly. <u>www.pfc.forestry.ca/entomology/defoliat</u> ors/. Accessed 15Aug2007.

- Rozell, N. 1996. Larch sawfly larvae make a meal out of Alaska tamaracks. Alaska Science Forum, article #1295.
- Rozell, N. 2000. Forest insect may be wiping out an Alaska tree. Alaska Science Forum, article #1498.
- Rozell, N. 2007. Alaska tamaracks still hanging on after attack. Alaska Science Forum, article #1851.
- Schrader, B. and P. Hennon. 2005. Assessment of invasive species in Alaska and its national forests. US Forest Service report.

U.S. Forest Service (USFS). 2001. The larch sawfly. Leaflet R10-TP-101, available online at: www.fs.fed.us/r10/spf/fhp/leaflets/Larsa

- w.htm. Accessed 13Aug2007.
- U.S. Forest Service (USFS). 2007. Forest health conditions in Alaska – 2006. USDA Forest Service Report.

Photo credit: copyright Natural Resources Canada, www.pfc.forestry.ca.

Alaska Natural Heritage Program Environment and Natural Resources Institute, University of Alaska Anchorage, 707 A Street, Anchorage, AK 99501

New Zealand Mudsnail Potamopyrgus antipodarum (Gray, 1843)

Taxonomy

Phylum Mollusca, Class Gastropoda, Order Neotaenioglossa, Family Hydrobiidae **Other common names:** Jenkin's spire shell



Dense population of *P. antipodarum* in the Calaveras River, CA



Description A small aquatic snail (maximum shell length around 5 mm). Mature adult shell is light to dark brown, slightly elongate compared to many

western snails, with 5 or 6 whorls, and an operculum to block the shell aperture when the snail is withdrawn into the shell (NZMMC 2007). Lifespan: observed at over 1 year in some marked individuals (Richards pers. comm.. in MSU 2004).

Biology and Invasive Potential

Reproductive biology: dioecious and bears live young. Eggs develop within the female's brood pouch and emerge as fully functional snails. Females may be either sexual or asexual in native populations of New Zealand, but introduced populations are entirely asexual and reproduce clonally, producing populations entirely of females (NZMMC 2007). Young produced every 3 months in New Zealand, but usually born in summer and autumn in North America. Each female carries 20-120 embryos, and reaches sexual maturity at 3 mm (MSU 2004, GISD 2005).

Feeding habits: mudsnails graze on attached periphyton and consume diatoms and decaying plant and animal material. Habitat requirements: found in rivers, reservoirs, lakes and estuaries; this species has a wide range of tolerances including diverse temperature ranges, osmotic concentrations, flows, substrate types, and disturbance regimes (NZMMC 2007). In estuaries, mudsnails can tolerate up to 17-24% salinity (see sources in MSU 2004 and GISD 2005). They can also withstand desiccation. Densities are greatest in freshwater systems with high productivity. constant temperatures and constant flow, but this species is found in all river substrates: silt, sand, gravel, cobble and vegetation (GISD 2005).

Dispersal potential: mudsnails move only short distances alone, but may also attach to objects and vegetation, or be eaten by fish and pass unharmed through the digestive tract to establish elsewhere (MSU 2004, GISD 2005, NZMMC 2007).

Potential to be spread by human activity: many types of water users may spread this species; anglers, swimmers, picnickers and pets may transport individuals to new locations, as well as boats and containers in sea freight or freshwater transported overseas.

Ecological Impact

New Zealand mudsnail populations reach extremely high densities (100,000 to 800,000 per m² in some streams of the western U.S. and Europe, and comprising over 95% of the invertebrate biomass in a river; see sources in GISD 2005, NZMMC 2007), and impact native communities through physical displacement or crowding, and competition with other grazing invertebrates for food. Reductions in aquatic insect species diversity or abundance could diminish the food resources available to fish, and mudsnails themselves provide as little as 2% of their nutritional value when eaten by trout (GISD 2005, NZMMC 2007). The snails can also drastically alter primary production in some streams by grazing.

Distribution and Abundance

Native and current distribution: native to New Zealand; introduced in Australia, Europe and North America, including all western United States of the lower 48. Not yet observed in Alaska (Fay 2002).

Management

Preventive measures are best; no other treatments appear effective at eliminating this species except non-selective chemical poisons that eliminate invertebrate as well as other animal and plant species (GISD 2005). Disinfectant techniques have been tested for fishing and wading gear; copper sulfate (252 mg/L Cu), benzethonium chloride (1,940 mg/L) and Formula 409 Disinfectant (50% dilution) work best under field conditions

References

- Calaveras River Watershed Stewardship Group (CRWSG). 2006. New Zealand mudsnails in the Calaveras River. Available online at: <u>http://www.calaverasriver.com/mudsnail.</u> htm.
- Fay, V. 2002. Alaska aquatic nuisance species management plan. Alaska Department of Fish and Game, Juneau, AK.
- Global Invasive Species Database (GISD). 2005. Potamopyrgus antipodarum (mollusc). Available online at: http://www.invasivespecies.net.
- Hosea, R.C. and B. Finlayson. 2005. Controlling the spread of New Zealand mud snails on wading gear. California

(Hosea and Finlayson 2005). Methods for cleaning gear include: 1. Disinfect: spray gear and boats with disinfectant and remove all visible snails, then rinse with tap water. 2. Freeze: freeze gear 6-8 hours. 3. Heat: dry gear in air temperatures over 112 degrees F (50 C) for 24 hours, or place in 130 degree water for 5 minutes; or let all equipment dry for several days (after doing a visual search for snails, which can survive more than a week out of water when attached to damp boots, trailer pads, etc.; USFWS 2003, CRWSG 2006). The National Park Service (no date in GISD 2005) states that "attempts at crushing or physical removal of snails may only exacerbate this problem by spreading eggs to new sites." Public education programs and prohibition under state law can help prevent introduction and spread of snails. Alaska state law prohibits live capture, possession, transport and release of native and exotic "fish" (defined to include aquatic invertebrates) or their eggs (AS 16.05.241).

Department of Fish and Game, Rancho Cordova, CA.

- Montana State University (MSU). 2004. New Zealand mudsnails in the western USA. Available online at: <u>http://www.esg.montana.edu/aim/mollus</u> <u>ca/nzms/biology/html</u>.
- New Zealand Mudsnail Management and Control Working Group (NZMMC). 2007. National management and control plan for the New Zealand mudsnail (*Potamopyrgus antipodarum*). Prepared for the Aquatic Nuisance Species Task Force. Available online at: http://www.anstaskforce.gov/Documents/

<u>NZMS_MgmtControl_Final.pdf</u>.

Photo credit: Calaveras River Watershed Stewardship Group, <u>http://www.calaverasriver.com/mudsnail.htm</u>

Alaska Natural Heritage Program Environment and Natural Resources Institute, University of Alaska Anchorage, 707 A Street, Anchorage, AK 99501

Signal Crayfish Pacifastacus leniusculus (Dana, 1852)

Taxonomy

Phylum Crustacea, Class Malacostraca, Order Decapoda, Family Astacidae **Other common names:** noble crayfish, Pacific crayfish



Description

A large aquatic crayfish. Reddish-brown to bluish-brown in color with large smooth claws and a white patch near the claw hinge. Primarily nocturnal. Adult carapace length: up to 15 cm.

Biology and Invasive Potential

Reproductive biology: sexually mature adults (age 3 years) mate and spawn once per year in autumn (Guan and Wiles 1999). Eggs hatch in early summer. Juveniles molt several times per year; adults molt once. *Feeding habits:* omnivorous and aggressive; young crayfish eat mostly aquatic invertebrates, adults eat plant material, detritus, zoobenthos, fish and aquatic invertebrates including other crayfish (Lowery and Holdich 1988, Crawford et al. 2006).

Habitat requirements: perennial streams, rivers and lakes which offer refuges in the form of tree roots and/or rocks. Juveniles prefer shallow, fast-flowing habitat and move to slower, deeper pools as they grow (Lowery and Holdich 1988). In Lake Tahoe, California, occurs at depths of 0-40 m (most abundant from 10-20 m) where water temperatures are 4-20°C (Lowery and Holdich 1988). Movement and activity positively correlated with water temperature (Bubb et al. 2004). Tolerates a wide range of habitats and conditions, including brackish water, but requires at least 5 mg/1 levels of dissolved calcium (Lowery and Holdich 1988).

Dispersal potential: telemetry studies showed adults moving up to 283 m upstream and 417 m downstream over several months (Bubb et al. 2004) and up to 120 m/day (Light 2003). Average rate of population expansion in the Wharfe River, northern England, was 1.5 km/year (Bubb et al. 2004). Generally greater movements made downstream and in lower gradient streams: gradient barriers and increased (bankfull) flow limit dispersal (Light 2003). Potential to be spread by human activity: this species can be harvested and/or cultured for food, and has been deliberately introduced for this purpose as well as to reduce aquatic vegetation in lakes and streams. Also released accidentally as angling bait, and sold commonly at pet stores (Fay 2002).

Ecological Impact

This is a large, aggressive crayfish which competes with and preys upon invertebrates including smaller crayfish in its range, as well as fish eggs and fry. It carries crayfish plague (Aphanomyces astaci), to which it is resistant but which is lethal to European crayfish (Bubb et al. 2004). A study of 40 headwater streams in Oregon (where this species is native) found no significant relationship between crayfish densities and macroinvertebrate community attributes (Cole et al. 2003), but in Scotland an invasive population of *P. leniusculus* significantly reduced invertebrate species abundance, community richness and diversity where it occurred (Crawford et al. 2006). Native crayfish species have become threatened by established populations of non-native signals throughout Europe and in California; signal crayfish are believed to

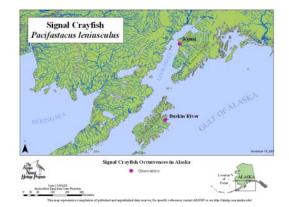
have contributed to the extinction of California endemic *P. nigrescens* (Lowery and Holdich 1988). At high densities, this species may significantly modify stream habitats as a result of its burrowing behavior and pattern of foraging on vegetation (Crawford et al. 2006).

Distribution and Abundance

Native and current distribution: native to northwestern North America from British Columbia south to Oregon. Introduced in California, Nevada, Utah, Europe and Japan. One individual collected recently in the Buskin River, Kodiak, Alaska (Fay 2002, USGS 2007) and reported also near Kenai (Schrader and Hennon 2005); unknown if a breeding population is yet established.

References

- Bubb, D.H., T.J. Thom, and M.C. Lucas. 2004. Movement and dispersal of the invasive signal crayfish *Pacifastacus leniusculus* in upland rivers. Freshwater biology 49: 357-368.
- Cole, M.B., K.R. Russell, and R.J. Mabee. 2003. Relation of headwater macroinvertebrate communities to instream and adjacent stand characteristics in managed second-growth forests of the Oregon Coast Range mountains. Can. J. For. Res. 33: 1433-1443.
- Crawford, L., W.E. Yeomans and C.E.
 Adams. 2006. The impact of introduced signal crayfish *Pacifastacus leniusculus* on stream invertebrate communities.
 Aquatic Conserv: Mar. Freshw. Ecosyst. 16: 611-621.
- Fay, V. 2002. Alaska aquatic nuisance species management plan. Alaska Department of Fish and Game, Juneau, AK.
- Guan, R. and P.R. Wiles. 1999. Growth and reproduction of the introduced crayfish *Pacifastacus leniusculus* in a British



Management

Focusing conservation efforts on headwater streams, and limiting dispersal by installing man-made barriers or de-regulating flow may be effective.

lowland river. Fisheries Research 42: 245-259.

- Light, T. 2003. Success and failure in a lotic crayfish invasion: the roles of hydrologic variability and habitat alteration. Freshwater Biology 48: 1886-1897.
- Lowery, R.S. and D.M. Holdich. 1988. *Pacifastacus leniusculus* in North America and Europe, with details of the distribution of introduced and native crayfish species in Europe. Pp. 283-308 in: Holdich and Lowery (eds.), Freshwater crayfish. Timber Press, Portland, OR.
 - Schrader, B. and P. Hennon. 2005. Assessment of invasive species in Alaska and its national forests. US Forest Service report.
- United States Geological Survey (USGS). 2007. *Pacifastacus leniusculus*. USGS Nonindigenous Aquatic Species Database, Gainesville, FL. Available online at: <u>http://nas.er.usgs.gov</u>. Accessed 17Sep2007.

Photo credit: obtained online at www.wildaboutbritain.co.uk

Alaska Natural Heritage Program Environment and Natural Resources Institute, University of Alaska Anchorage, 707 A Street, Anchorage, AK 99501

Western Tent Caterpillar Malacosoma californicum (Packard, 1864)

Taxonomy

Phylum Mandibulata, Class Insecta, Order Lepidoptera, Family Lasiocampidae



Description

Larvae have a dark gray to black background body color, highlighted by broad, pale blue lines and thin, broken yellow lines extending along each side; on the back of each abdominal segment is an off-white spiracular line with 2 blue patches above it. Larvae have many whitish hairs, and similar species' larvae grow to a mature length of 50-64 mm. Adults are stoutbodied, tan or buff-colored moths. Larvae form silken "tents", which they use as a shelter against predators (Furniss and Carolin 1977, Batzer and Morris 1978, Meeker 2001).

Biology and Invasive Potential

Reproductive biology: one generation per year. Larvae emerge from egg masses in spring as buds form on host trees, feed gregariously and develop through 5 larval instars, then pupate in silken cocoons located in leaves or crevices over 10-14 days. Adult moths emerge, mate and females oviposit masses of 100-350 eggs encircling small twigs, where embryos develop into larvae which overwinter (Furniss and Carolin 1977, Batzer and Morris 1978, Meeker 2001). In native range, forest tent caterpillar populations often have cyclic outbreaks every 6 to 16 years, subsiding usually after 2 to 4 years of heavy defoliation (see sources in Meeker 2001). *Feeding habits:* adults do not feed; larvae consume buds, leaves and flowers of a variety of host plants, primarily broadleaved trees. Preferred species in the northwestern United States and western Canada include members of the genera *Populus, Salix, Alnus, Betula, Prunus* and *Quercus* (Furniss and Carolin 1977, Collman and Antonelli 1996).

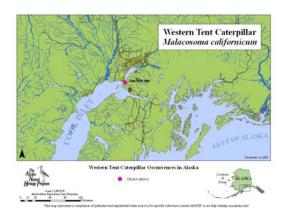
Habitat requirements: requires host trees or shrubs for larvae to feed, but may also consume foliage of wild and ornamental shrubs or cultivated fruits and vegetables after stripping host trees (Batzer and Morris 1978). Freezing temperatures during winter or spring can kill many larvae (e.g., a late or hard freeze following larval emergence); adult moths also susceptible to extremely high or low temperatures kill (Meeker 2001).

Dispersal potential: strong winds can carry moths many miles, and great numbers are attracted to lights (Batzer and Morris 1978). *Potential to be spread by human activity:* can be spread via movement of nurserylandscape stock plants.

Related invasive species: the forest tent caterpillar and eastern tent caterpillar (*M. americanum*) occur throughout North America.

Ecological Impact

Larvae of the forest tent caterpillar can substantially or completely defoliate some host trees; mortality does not usually result except where outbreaks last many years or host species exist in stressed condition or at the edge of their range (Batzer and Morris 1978, Meeker 2001). Western tent caterpillar populations may not irrupt in large outbreaks like *M. disstria*, but can still cause defoliation (Mitton 2005). Larvae are preyed upon by insectivorous birds and parasitized by certain flies and wasps, and attacked by some viruses. Hairs of the larvae are irritating to potential predators, and there are reports of miscarriages in horses after pregnant mares consumed caterpillars on foliage (Mitton 2005).



Distribution and Abundance

Native and current distribution: native to North America in Canada and the northern and western U.S.; this species is not native

References

- Batzer, H.O. and R.C. Morris. 1978. forest tent caterpillar. U.S. Dept. of Agriculture, Forest Service, Forest insect and disease leaflet 9. Available online at: <u>http://www.na.fs.fed.us/spfo/pubs/fidls/ft</u> <u>c/tentcat.htm. Accessed 19Sep2007</u>.
- Collman, S.J. and A. Antonelli. 1996. Gardening in Western Washington: biology and control of tent caterpillars. Washington State University Extension, Western Washington. Available online at: <u>http://gardening.wsu.edu/library</u>.
- Furniss, R.L., and V.M. Carolin. 1977. Western forest insects. USDA Forest Service, Miscellaneous publication no. 1339. Washington, D.C.
- Meeker, J.R. 2001. Featured creatures: forest tent caterpillar. University of Florida Dept. of Entomology and Nematology, Division of Plant Industry. Available online at:

to Alaska and has been introduced to and eradicated from the Anchorage area multiple times in recent years (Schrader and Hennon 2005).

Management

Most control measures are impractical for use in large-scale outbreaks. Prior to larvae emergence, branches bearing egg masses can be manually pruned and destroyed; this is the preventive and least toxic approach (Meeker 2001). Before emergence, tree trunks can be banded with sticky material such as Tanglefoot, which will trap caterpillars and prevent them from ascending and descending trees. Chemical controls are also available; evening and early morning are the best times to prune or spray because larvae tend to congregate in silken nests at night (WSU 1996).

<u>http://creatures.ifas.ufl.edu/trees/forest_te</u> <u>nt_caterpillar.htm</u>.

- Mitton, J. 2005. Tents of silk. June 10, 2005 column in The Daily Camera. Dept. of Ecological and Evolutionary Biology, University of Colorado at Boulder. Available online at: <u>http://stripe.colorado.edu/~mitton/Silk.ht</u> m.
- Schrader, B. and P. Hennon. 2005. Assessment of invasive species in Alaska and its national forests. US Forest Service report

Washington State University (WSU). 1996.
Gardening in Western Washington:
biology and control of tent caterpillars.
Available online at:
<u>http://gardening.wsu.edu/library/inse003/</u> inse003.htm. Accessed 19Sep20207.

U.S. Forest Service (USFS). 2007. Forest health conditions in Alaska – 2006. USDA Forest Service Report. **Photo credit:** Washington Dept. of Natural Resources, <u>http://www.dnr.wa.gov/htdocs/rp/forhealth/2004highlights/fhodinter.html</u>

Alaska Natural Heritage Program Environment and Natural Resources Institute, University of Alaska Anchorage, 707 A Street, Anchorage, AK 99501

Brown Rat Rattus norvegicus (Berkenhout, 1769)

Taxonomy

Phylum Craniata, Class Mammalia, Order Rodentia, Family Muridae **Other common names:** Norway rat



Description

A ground-dwelling rat with brown or gray upper pelage, lighter underside, weighing 200-400 g (Nowak 1991). Lifespan: several years in captivity, median wild survival time is 3 months (NatureServe 2007).

Biology and Invasive Potential

Reproductive biology: breeds throughout the year, especially from spring to fall. Sexual maturity is at 80-85 days, gestation period is 21-26 days, and litter size usually about 9 (2-22). Averages 6 litters per year (Nowak 1991, NatureServe 2007). Feeding habits: a very opportunistic feeder; diet includes plant and animal matter, garbage, and carrion (NatureServe 2007). May consume large quantities of grain stored for human or livestock consumption. Habitat requirements: a human commensal, found in buildings and other structures in cities and towns, also dumps and open or vegetated areas near abundant food. Young are born in nests in buildings, under debris, or underground. This species is most common in colder climates of high latitudes: in warmer regions, restricted to habitats highly modified by humans (NatureServe 2007).

Dispersal potential: this species is not a long-distance migrant, but can move at least several km in a day over land. Also swims

well; Taylor et al. (2000) describe ocean distances of less than 300 m as "within the swimming range", and a stretch of 1 km with strong tidal currents as unlikely to be crossed without human assistance. Roof rats (*Rattus rattus*) recently documented swimming 500 m in New Zealand (see sources in GISD 2006).

Potential to be spread by human activity: accidental spread by humans is the primary method of introduction worldwide: transportation over land and water occurs through activities relating to mining, forestry, agriculture, fishing and trade, construction of roads and buildings, military occupation of remote areas, and shipwrecks (Taylor et al. 2000, Ebbert and Byrd 2002). Rats are transported in ships and vehicles, then establish populations wherever there is a food source and natural or humanconstructed shelter.

Related invasive species: the roof rat is another invasive and human commensal rat.

Ecological Impact

Predation by non-native species, especially rats, is the second-most important cause (after habitat destruction) of endangerment, extirpation, and extinction of island birds (King 1985 in Major et al. 2006). By consuming eggs and young, and disturbing nesting adults, rats extirpate most species of burrow-nesting seabirds and probably reduce populations of shorebirds and other ground-nesting species where they become established (Ebbert and Byrd 2002). Introduced brown rats caused the decline of Ancient Murrelets (Synthliboramphus antiquus) and other seabirds breeding on Langara Island, British Columbia. (Taylor et al. 2000) and many other species where they were introduced in the Aleutian Islands, Alaska (Ebbert and Byrd 2002). Rats indirectly influence intertidal communities by keeping populations of marine birds that forage on intertidal invertebrates low (Kurle 2005). Rats likely provide supplemental

winter food to introduced foxes on Alaskan islands, thereby keeping fox populations high and increasing the impact of foxes on native birds during the breeding season; they also threaten and compete with native small mammals (Ebbert and Byrd 2002). Besides impacts to native animal communities, brown rats are known to carry diseases, destroy large quantities of food stored for humans and livestock, kill poultry and livestock, and destroy property (Nowak 1991).



Distribution and Abundance

Native and current distribution: assumed native in eastern Asia (Nowak 1991, NatureServe 2007), now introduced worldwide. In Alaska, this species was the earliest recorded accidental mammal introduction, prior to 1780, and became established on at least 16 islands in the Maritime National Wildlife Refuge (Ebbert and Byrd date); it is likely present in other coastal parts of Alaska, but little is known (Schrader and Hennon 2005).

Management

Prevention is the best protection: ship quarantine and emergency "rat spill" response plans are in effect in coastal wildlife refuges of Alaska (USFWS 2007); this involves dispersal of poison baits adjacent to a grounded wrecked vessel or on the vessel itself (Ebbert and Byrd 2002). Intensive bait dispersal programs have proven effective at eradicating brown rats from islands as large as 3,100 ha in New Zealand and Canada (Taylor et al. 2000) and roof rats from 23,000 ha in Australia (Morris 2002 in GISD 2006); however, these eradication techniques may also impact nontarget organisms. Human food wastes and refuse should be collected frequently and rat access to storage facilities must be prevented to eliminate rat harborage (Schiller 1952). Current research suggests promising potential for effective rat control using contraceptive methods, including oral immunization (see sources in GISD 2006).

References

- Ebbert, S.E. and G.V. Byrd. 2002. Eradications of invasive species to restore natural biological diversity on Alaska Maritime National Wildlife Refuge. Pp. 102-109 in: Veitch, C.R. and Clout, M.N. (eds.). Turning the tide: the eradication of invasive species. IUCN SSC ISSG. Gland, Switzerland.
- Global Invasive Species Database (GISD). 2006. Rattus rattus (mammal). Available online at:

http://www.invasivespecies.net.

Kurle, C.M. 2005. Description of the rocky intertidal communities and Norway rat behavior on Rat Island, Alaska in 2003. U.S. Fish and Wildlife Service Report. AMNWR 05/23. Homer, AK.

- Major, H.L., I.L. Jones, G.V. Byrd, and J.C. Williams. 2006. Assessing the effects of introduced Norway rats (*Rattus norvegicus*) on survival and productivity of Least Auklets (*Aethia pusilla*). The Auk 123: 681-694.
- NatureServe. 2007. NatureServe Explorer: An online encyclopedia of life [web application]. Version 6.2. NatureServe, Arlington, Virginia. http://www.natureserve.org/explorer.
- Nowak, R.M. 1991. Walker's mammals of the world, 5th edition, vol. II. Johns

Hopkins University Press, Baltimore, MD.

Taylor, R.H., G.W. Kaiser and M.C. Drever.2000. Eradication of Norway rats for recovery of seabird habitat on Langara Island, British Columbia. Restoration Ecology 8: 151-160.

Schiller, E.L. 1952. Studies on the helminth fauna of Alaska. Journal of Mammalogy 33: 38-49.

Schrader, B. and P. Hennon. 2005. Assessment of invasive species in Alaska and its national forests. U.S. Forest Service report.

U.S. Fish and Wildlife Service (USFWS). 2007. Biological projects: invasive species management. http://alaskamaritijme.fws.gov/whatwedo /bioprojects/restorebiodiversity/restorem ain.htm.

Photo credit: Jamie Herron, obtained online at: http://student.britannica.com/ebi/art-55509

Alaska Natural Heritage Program Environment and Natural Resources Institute, University of Alaska Anchorage, 707 A Street, Anchorage, AK 99501

Elk Cervus canadensis (Linnaeus, 1758)

Taxonomy

Phylum Craniata, Class Mammalia, Order Artiodactyla, Family Cervidae **Other common names:** North American wapiti



Description

A large deer (1.6-2.6 m head and body length, 0.75-2.7 m shoulder height, 75-590 kg weight), upper parts are brown or tan, underparts lighter in color, and with a prominent pale yellow or white patch on the rump. Males have a darker, dense mane, and average larger than females, with antlers of one beam plus a supernumerary tine above the brown line (Nowak 1991, Eide 1994). Lifespan: 12-15 years in the wild.

Biology and Invasive Potential

Reproductive biology: sexually mature adults (2 years of age) mate annually in early fall, and usually a single calf (sometimes twins) is born the following spring. Cows and calves congregate in large herds during summer, then males separate and defend smaller herds of females during the rut (September-October); older males do most of the mating (Nowak 1991, NatureServe 2007).

Feeding habits: herbivorous, much geographical and seasonal variation in diet. Primarily grazes grasses, but may also consume forbs and browse on shrubs where and when grasses are unavailable (Eide 1994, NatureServe 2007). A study in Southeast Alaska found high overlap between native Sitka black-tailed deer (Odocoileus hemionus sitkensis) and introduced elk winter diets, which is not unexpected given the low diversity of plant species in the region: red blueberry (Vaccinium parvifolium), western redcedar (*Thuja plicata*) and salal (*Gaultheria shallon*) together made up 40% of elk diet and 30% of deer diet (Kirchhoff and Larsen 1998).

Habitat requirements: uses open areas such as alpine meadows, marshes, river flats, and aspen/birch parkland, as well as coniferous forests, brushy clearcuts and forest edges (NatureServe 2007), as in Southeast Alaska. Kirchhoff and Larsen (1998) suggested clearcut logging creates habitat favoring elk over native deer, because elk can better negotiate deep snow accumulations in clearcuts, and process conifers and tall shrubs predominating there. Dense forest habitat is not ideal for elk.

Dispersal potential: some individuals in Wyoming migrate up to 97 km annually (Adams 1982 *in* NatureServe 2007). Home range of nonmigratory herd can be 1.8-5.3 km², animals rarely move more than 1,600 m in 1 day, and exhibit high fidelity to home ranges (NatureServe 2007).

Potential to be spread by human activity: this species was introduced to Alaska as a game animal, but transplants were not always successful (Burris and McKnight 1973).

Ecological Impact

There is potential for competition with native Sitka black-tailed deer in Southeast Alaska; severe winter weather and limited winter forage increase competition between the species, and elk would likely outcompete deer because of their larger size, greater reach, and ability to use coarser plant material (see sources in Kirchhoff and Larsen 1998). One study predicts that increasing winter temperatures associated with global warming will cause an increase in Alaska elk populations, due to decreased snow depths and hence, increased body mass, survival and available forage (Maier and Post 2001). Increases in elk populations may lead to declines in deer where they occur together (Lowell 2004 in Schrader and Hennon 2005). Elk predators include brown and black bears (Ursus arctos and U. americanus), wolves (Canis lupus), coyotes (Canis latrans) and humans.

Distribution and Abundance

Native and current distribution: native to most of the conterminous U.S., southern Canada and northern Mexico; other species and subspecies occur throughout Asia, northern Africa, Siberia and the Himalayan region (Nowak 1991). Elk were introduced in 1926 and 1928 to Kruzof Island, Southeast Alaska, and subsequently to Afognak and Raspberry Islands of the Kodiak archipelago (ssp. *roosevelti*, or Roosevelt elk); Revillagigedo, Gravina, Etolin and Zarembo Islands (Burris and McKnight 1973, Schrader and Hennon 2005); established populations still persist on Afognak, Raspberry, Etolin and Zarembo. The population is apparently expanding in Southeast Alaska as sightings have been reported for other areas including Wrangell, Mitkof, Kupreanof, Prince of Wales and Farm Islands and the Cleveland Peninsula (Schrader and Hennon 2005, USFS 2006). The Afognak Island population was estimated at 1,200-1,500 in 1965, declined in the 1970s, and was estimated at 1,200 in the mid-1980s (Eide 1994).



Management

Elk hunting is currently allowed and managed by the Alaska Department of Fish and Game throughout the species' range (GMUs 1, 2, 3, and 8; ADFG 2007). Increasing permitted take will decrease populations in the state.

References

Alaska Department of Fish and Game (ADFG). 2007. 2007-2008 Alaska hunting regulations. Available online at:

http://wildlife.alaska.gov/regulations/ pdfs/regulations_complete.pdf

- Burris, O.E. and D.E. McKnight. 1973. Game transplants in Alaska. Alaska Department of Fish and Game, Wildlife Technical Bulletin No. 4.
 - Eide, S. 1994. Roosevelt elk. Wildlife Notebook Series, Alaska Department of Fish and Game, Juneau, AK.

Kirchhoff, M.D. and D.N. Larsen. 1998. Dietary overlap between native Sitka black-tailed deer and introduced elk in Southeast Alaska. Journal of Wildlife Management 62: 236-242.

Maier, J.A.K. and E. Post. 2001. Sexspecific dynamics of North American elk in relation to global climate. Alces 37: 411-420.

NatureServe. 2007. NatureServe Explorer: An online encyclopedia of life [web application]. Version 6.2. NatureServe, Arlington, Virginia. Non-native Animal Species of Alaska

Alaska and its national forests. US Available http://www.natureserve.org/explorer. Forest Service report. U.S. Forest Service (USFS). 2006. Nowak, R.M. 1991. Walker's mammals of the world, fifth edition, volume Tongass National Forest: Elk. II. The Johns Hopkins University Tongass Journals, available online Press, Baltimore, MD. at: Schrader, B. and P. Hennon. 2005. http://www.fs.fed.us/r10/tongass/dis tricts/petersburg/elk.shtml. Assessment of invasive species in

Photo credit: Alan Carey, obtained online: http://www.britannica.com/eb/art-70902

Alaska Natural Heritage Program Environment and Natural Resources Institute, University of Alaska Anchorage, 707 A Street, Anchorage, AK 99501

Roof Rat Rattus rattus (Linnaeus, 1758)

Taxonomy

Phylum Craniata, Class Mammalia, Order Rodentia, Family Muridae **Other common names:** black rat, house rat, ship rat

Description

A slender, gray-brown or black rat with either a similar-colored or cream-colored underside. Tail and ears are hairless, body weight usually 120-160 g (GISD 2006). Lifespan: over 4 years in captivity (Nowak 1991), likely several months in the wild.

Biology and Invasive Potential

Reproductive biology: breeds throughout the year. Sexual maturity is around 80 days, gestation period is 21-29 days, and litter size usually about 8 (6-22; Nowak 1991, NatureServe 2007). Averages 6.5 litters per year in Hawaii (NatureServe 2007). Feeding habits: a very opportunistic feeder; diet includes plant and animal matter, garbage, carrion, and especially grain. May consume large quantities of grain stored for human or livestock consumption (NatureServe 2007). A study found this species is primarily herbivorous, but can change its food habits when food is in short supply (Yabe 2004 in GISD 2006). Habitat requirements: a human commensal, found in buildings and other structures in cities and towns, also dumps, sewers, seaports; often found in the upper stories of buildings. Young are born in nests in buildings or within other cover. This species occurs in natural habitats in warmer climates, preferring dense mesic to wet forests and tall grass over open sites; often arboreal (NatureServe 2007). Dispersal potential: rats are not longdistance migrants, but can move at least several km in a day over land, as well as climb and swim well. Recent reinvasions by this species in New Zealand involved ocean crossings of approximately 500 m in calm

waters (Chappell 2004, Ward 2005 in GISD 2006).

Potential to be spread by human activity: accidental spread by humans is the primary method of introduction worldwide: transportation over land and water occurs through activities relating to mining, forestry, agriculture, fishing and trade, construction of roads and buildings, military occupation of remote areas, and shipwrecks (Taylor et al. 2000, Ebbert and Byrd 2002). Rats are transported in ships (usually in freight carried within the hull, holds and living spaces) and vehicles, then establish populations wherever there is a food source and natural or human-constructed shelter. Related invasive species: the brown rat (or Norway rat, *R. norvegicus*) is another invasive and human commensal rat.

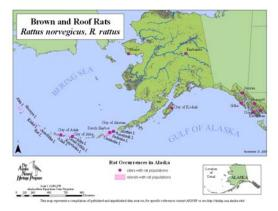
Ecological Impact

This species has directly caused or contributed to the extinction of many wildlife species including birds, small mammals, reptiles, invertebrates and plants, especially on islands (GISD 2006). They are believed to prey on seabirds and likely consume eggs and young and disturb nesting adults. Introduced brown rats caused the decline of Ancient Murrelets (Synthliboramphus antiquus) and other seabirds breeding on Langara Island, British Columbia (Taylor et al. 2000) and many other species where they were introduced in the Aleutian Islands, Alaska (Ebbert and Byrd 2002). On islands with introduced foxes in Alaska, rats likely provide supplemental winter food to foxes, which keeps fox populations high and thereby increases the impact of foxes on native birds during the breeding season; they also threaten and compete with native small mammals (Ebbert and Byrd 2002). This species is destructive to native flora on Pacific Islands (see sources in NatureServe 2007). Besides the mentioned impacts to native communities, roof rats are known to

carry diseases, destroy large quantities of food stored for humans and livestock, and destroy property (Nowak 1991).

Distribution and Abundance

Native and current distribution: native to India, now introduced worldwide (Nowak 1991, GISD 2006, NatureServe 2007). In Alaska, this species has become established on at least one island in the Maritime National Wildlife Refuge (Ebbert and Byrd 2002), but its current distribution in the state is not known.



Management

Prevention is the best protection: ship quarantine and emergency "rat spill" response plans are in effect in coastal wildlife refuges of Alaska (USFWS 2007); this involves dispersal of poison baits adjacent to a grounded wrecked vessel or on the vessel itself (Ebbert and Byrd 2002). Trapping usually fails to remove all individuals (GISD 2006), but intensive bait dispersal programs have proven effective at eradicating roof rats from islands as large as 23.000 ha in Australia (Morris 2002 in GISD 2006); these may also impact nontarget organisms. Human food wastes and refuse should be collected frequently and rat access to storage facilities must be prevented to eliminate rat harborage (Schiller 1952). Current research suggests promising potential for effective control using contraceptive methods, including oral immunisation (see sources in GISD 2006).

References

- Ebbert, S.E. and G.V. Byrd. 2002. Eradications of invasive species to restore natural biological diversity on Alaska Maritime National Wildlife Refuge. Pp. 102-109 in: Veitch, C.R. and Clout, M.N. (eds.). Turning the tide: the eradication of invasive species. IUCN SSC Invasive Species Specialist Group. Gland, Switzerland.
- Global Invasive Species Database (GISD). 2006. *Rattus rattus* (mammal). Available online at:

http://www.invasivespecies.net.

NatureServe. 2007. NatureServe Explorer: An online encyclopedia of life [web application]. Version 6.2. NatureServe, Arlington, Virginia.

http://www.natureserve.org/explorer. Nowak, R.M. 1991. Walker's mammals of the world, 5th edition, vol. II. Johns Hopkins University Press, Baltimore, MD.

- Taylor, R.H., G.W. Kaiser and M.C. Drever. 2000. Eradication of Norway rats for recovery of seabird habitat on Langara Island, British Columbia. Restoration Ecology 8: 151-160.
- Schiller, E.L. 1952. Studies on the helminth fauna of Alaska. Journal of Mammalogy 33: 38-49.
- U.S. Fish and Wildlife Service (USFWS). 2007. Biological projects: invasive species management. http://alaskamaritijme.fws.gov/whatwedo /bioprojects/restorebiodiversity/restorem ain.htm.

Alaska Natural Heritage Program Environment and Natural Resources Institute, University of Alaska Anchorage, 707 A Street, Anchorage, AK 99501

Whirling Disease Parasite Myxobolus cerebralis (Hofer, 1903)

Taxonomy

Phylum Myxozoa, Class Myxosporea, Order Myxosporida, Family Myxobolidae

Description

A microscopic freshwater parasite with a 2host life cycle. The parasite releases spores which appear differently depending on the hosts, which include species of trout, salmon and oligochaete worms (GISD 2005).

Biology and Invasive Potential

Reproductive biology: may reproduce in 3 distinct processes: asexually with the production of sporozoites, asexually where sporozoites undergo another asexual replication known as merogony, or sexually through a process called gametogamy (Melrose 2002 in GISD 2005). Habitat requirements: freshwater habitats containing host species of fish and oligochaete worms. When an infected fish dies, spores are released and ingested by tubifex worms, then develop and multiply in the worm's intestine. When excreted by the worm, water-borne spores then infect susceptible fish (usually juvenile fish) by attaching to the fish's body, then migrating through skin to the central nervous system and ultimately cartilage of the fish. Spores are believed to be capable of remaining dormant in stream sediment for up to 30 years (Storey 2003 in GISD 2005). Tubifex worms apparently require a nutrient-rich aquatic environment, and nutrient-poor freshwater streams may not support this host for the parasite (Fay 2002). Dispersal potential: spores themselves are not mobile, but are virtually indestructible and may be carried long distances in water currents, in the bodies of fish, or possibly in the digestive systems of fish-eating migratory birds (GISD 2005). Potential to be spread by human activity: spread primarily through the stocking of live, infected fish; may also be spread through movement of infected water or

sediment, movement of dead infected fish, and movement of spores on fishing equipment. *Related invasive species: Myxobolus lentisuturalis* (GISD 2005).

Ecological Impact

Rainbow trout (Oncorhynchus mykiss) and cutthroat trout (O. clarkia) appear to be more susceptible than other trout species, and the bottom-dwelling tubifex worm, *Tubifex tubifex* is the primary oligochaete host. The parasite multiplies rapidly in the head and spinal cartilage of trout, putting pressure on the organ of equilibrium. Affected fish in later stages of the disease swim erratically (hence the name, whirling disease) and have difficulty feeding and avoiding predators. Whirling disease causes high mortalities in hatchery fry and fingerling salmonids, and has now been documented in some wild populations (GISD 2005). Some species of fish can become infected with the parasite, but are immune to the infection and show no effects externally (Fay 2002).

Distribution and Abundance

Native and current distribution: native to the Eurasian continent, introduced to North America in the late 1950s (Fay 2002). It has now been documented in a hatchery or wild fish population in 25 of the United States, including Alaska and all of the western states (WDI 2007). The first detection from Alaska was made in 2006, in a population of hatchery rainbow trout, using a polymerase chain reaction (PCR) assay and genetic sequencing (Arsan et al. 2007). None of the fish, which were hatched at the Fort Richardson hatchery and raised in Elmendorf hatchery on Ship Creek, displayed erratic swimming behavior or other signs of heavy infection (in fact, no mature spores were visually identified), but the parasite's spores were present in 12 of 60 fish tested (Arsan et al. 2007).



Management

There are no known treatments to counteract the effects of this parasite in infected organisms. Management techniques developed for fish hatcheries include rearing young fish in well water to prevent exposure until they are older and more resistant, designing ponds to reduce habitat for oligochaetes, and exposing water to ultraviolet light in order to inactivate parasite spore cells—a dose of 1300 mWs/cm² ultraviolet light can reportedly inactivate 100% of the infectious cells (GISD 2005).

References

- Arsan, E.L., S.D. Atkinson, S.L. Hallett, T. Meyers and J.L. Bartholomew. 2007. Expanded geographical distribution of Myxobolus cerebralis: first detections from Alaska. Journal of Fish Diseases 30: 483-491.
- Fay, V. 2002. Alaska aquatic nuisance species management plan. Alaska Department of Fish and Game, Juneau, AK.

Global Invasive Species Database (GISD). 2005. Myxobolus cerebralis (microorganism). Available online at: <u>http://www.invasivespecies.net</u>.

Whirling Disease Initiative. 2007. The Whirling Disease Initiative Newsletter, volume 3, Issue 2.

Alaska Natural Heritage Program Environment and Natural Resources Institute, University of Alaska Anchorage, 707 A Street, Anchorage, AK 99501